

Airport

Service budget overview



Airport

Key accomplishments

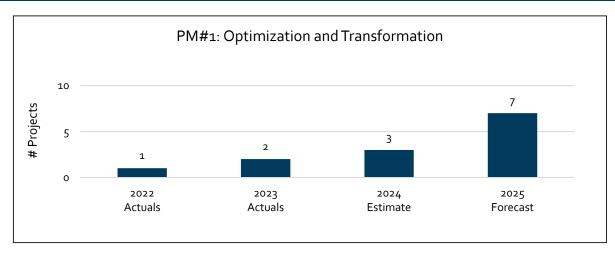
- Anticipated passenger growth to over 2.1 million annual passengers
- Continued construction on the Airport Terminal Building expansion and the new Combined Operations Building
- Increased air service frequency and destinations, including new transborder and regional destinations
- Awarded grant funding for an expansion of the YLW Campus Child Care Facility
- Actioned initiatives relating to goal of carbon neutrality by 2030
- Introduced additional Required Navigation Performance Authorization Required (RNP-AR) approach

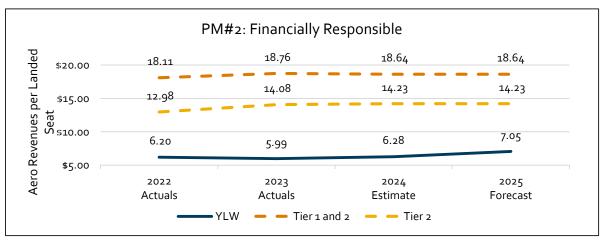
Airport

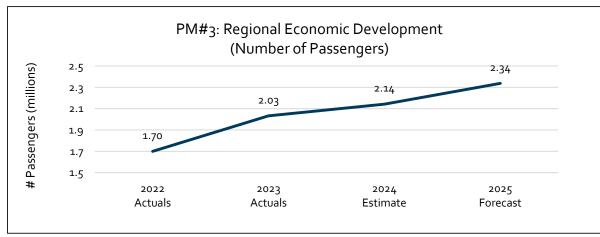
Continuous improvements

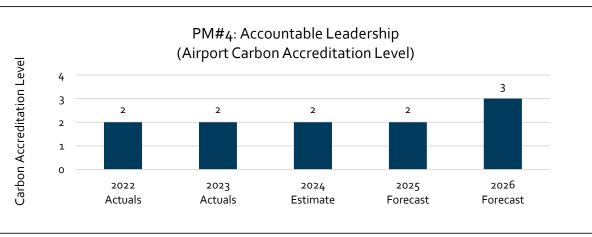
- Renew Air Terminal Building infrastructure
- Airside pavement improvements
- Enabling works for Airport hotel and parkade
- Investment in people
- Purchase of airside equipment

AirportPerformance measures



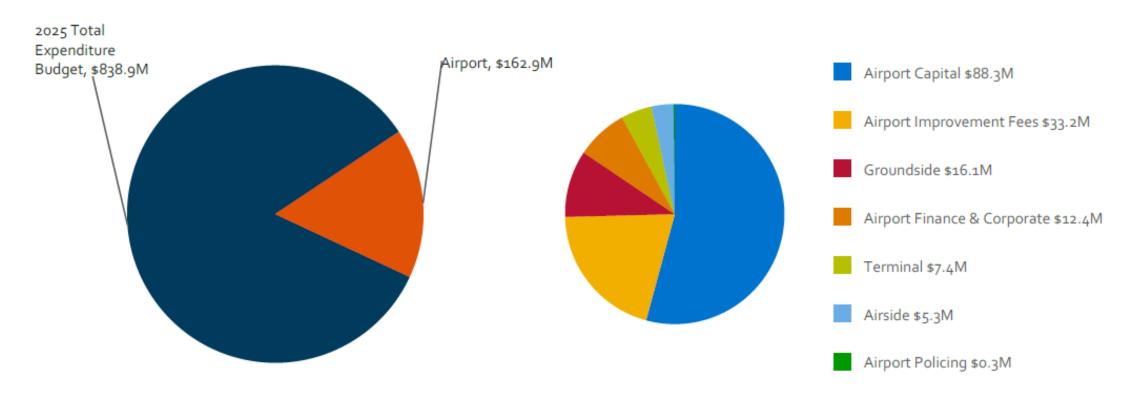






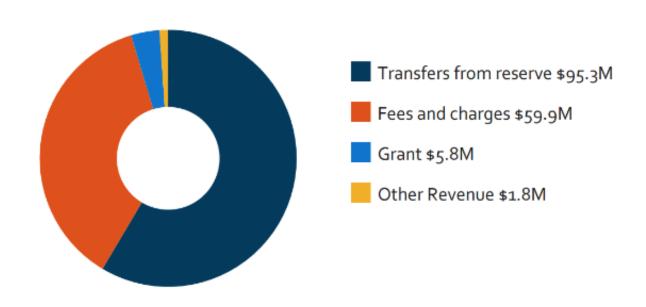
AirportExpenditure Budget

2025 Total Expenditure Budget Breakdown



AirportBudget overview

Funding strategy



Total \$162.9M

AirportExpenditure budget overview

Annualization of previously approved budget requests

(in thousands)	Operating	Capital	Total
2024 Revised budget	\$62,934	\$143,112	\$206,046
2023 & 2024 Adjustments	(93)	(143,112)	(\$143,205)
2025 Starting budget	\$62,841	\$ -	\$62,841

▶ Drivers for change:

- Removal of 2024 one-time budgets
- Removal of 2024 carryover budgets
- Annualization of 2023 & 2024 operating requests

AirportExpenditure budget overview

2025 Recommended budget

(in thousands)	Operating	Capital	Total
2025 Starting budget	\$62,841	\$ -	\$62,841
Maintaining current service level	11,542	113	\$11,655
	\$74,383	\$113	\$74,496
Enhancing service level	162	88,205	\$88,367
2025 Recommended budget	\$74,545	\$88,318	\$162,863

▶ Drivers for change:

- Carbon neutrality initiatives and flood mitigation
- Expanding capacity for over 2.5 million passengers
- Infrastructure and equipment upgrades

Airport Operating requests (\$ thousands)

		• •	
$\mathbf{D}_{\mathbf{v}}$	\sim	PITA /	-
	1()	rity	
	\sim	1169	-
		,	

Description	2025	2026	2027	2028	2029
Airport Improvement Fees	_	_	_	_	_
Airport - Non-AIF Operations	2,665	2,473	2,473	2,473	2,473
Airport Strategic Enhancements	244	475	475	475	475
Operating Requests Priority 1 Total	2,908	2,948	2,948	2,948	2,948

Airport Capital requests (\$ thousands)

Priority 1

Description	2025	2026	2027	2028	2029
Programs					
Airport - Airside Pavement Rehabilitation & Expansion	10,251	2,874	15,590	15,862	16,952
Airport - Airside Equipment	3,973	519	3,427	4,454	1,648
Airport - Lifecycle Replacement & Upgrades	5,641	969	3,901	771	1,610
Airport - Loading Bridges	707	2,368	247	2,828	2,938
Airport - Carbon Neutral initiatives	1,229	4,501	2,959	100	100
Airport - Land Development	113	_	_	_	

Airport Capital requests continued (\$ thousands)

Priority 1

Description		2025	2026	2027	2028	2029
Projects	Total Project					
Airport - Airport Terminal Building Expansion Phase 1	128,467	39,642	26,624	5,920	4,477	_
Airport - Combined Operations Building	24,300	11,250	3,800	_	_	_
Airport - Airside Lighting and Supporting Infrastructure	8,950	8,710	_	_	_	_
Airport - Mill Creek Flood Protection	5,103	871	1,650	2,367	_	_
Airport - Hotel and Parkade Enabling Works	4,600	3,381	_	_	_	_
Airport - Child Care Facility Expansion	2,550	2,550	_	_	_	
Capital Request Priority 1 Total	173,970	88,318	43,305	34,411	28,492	23,248