

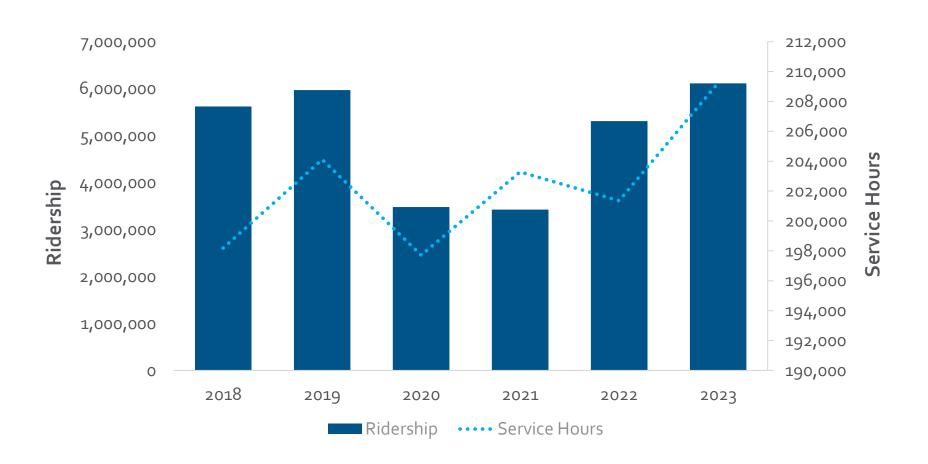


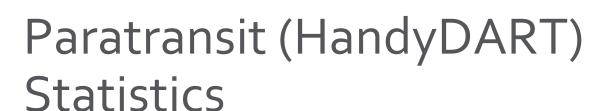


- ► Three-year MOU signed by the local government, and BC Transit.
- Outlines transit expansion priorities over the next three years for both the Conventional and Paratransit systems.
- ► Enables BC Transit to include local expansion hours in its provincial budget request.
- ➤ Strong demand for new service province wide & growing lead times for new buses.

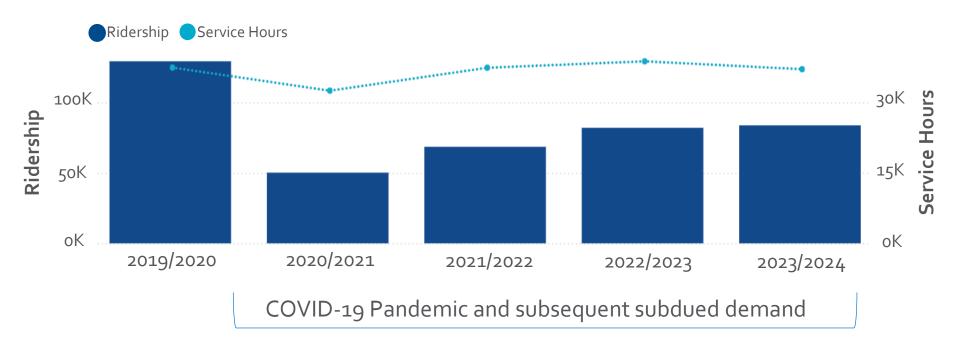
### Conventional Transit Statistics













## Prioritizing Investments

- Service expansions are shaped by:
  - ► <u>Transit Future Action Plan</u>: Focus on span, reliability, and frequency improvements on major routes.
  - 2018 Paratransit Services Review: Aims to reduce variability in service availability, aligning it more closely with Conventional transit.
- ▶ This year's program includes investments from:
  - Mission Network Restructure Plan
  - Rutland Local Area Transit Plan



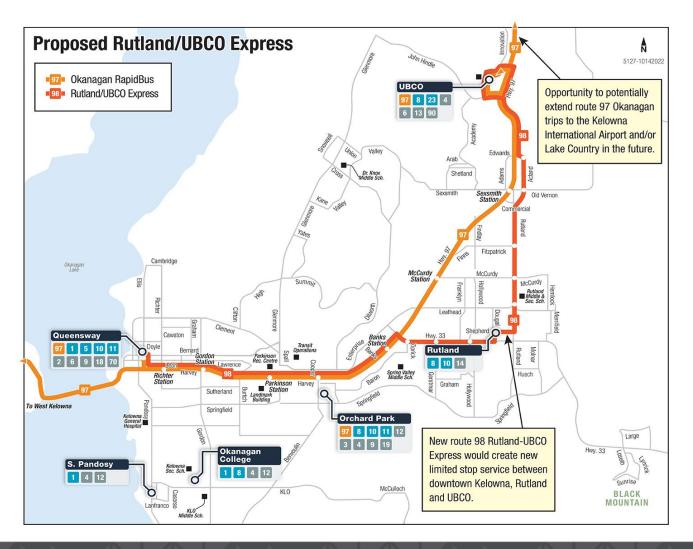
#### Conventional Transit Initiatives

AOA Period	Estimated In Service	Annual Hours	Vehicle Requirements	Estimated Annual Revenue	Estimated Annual Total Costs	Estimated Annual Net Municipal Share
	January 2026*	17,750	7	\$436,006	\$3,596,982	\$1,595,786
2025/26		Description	<ul> <li>Route 98 Rutland/UBCO Express full implementation.</li> <li>Rutland LATP Phase 2 restructuring and off-peak improvements.</li> <li>Mission network restructure.</li> <li>Route 84 service expansion.</li> </ul>			
2026/27	June 2026	10,800	4	\$278,290	\$2,227,632	\$977,805
		Description	<ul> <li>Span, on time performance, and off-peak frequency improvements to FTN routes.</li> <li>Potential introductory service to Clifton Rd. area.</li> <li>Additional frequency and weekend service on Routes 13 and 84.</li> </ul>			
2027/28	September 2027	17,600	7	\$453,510	\$3,837,016	\$1,717,953
		Description	<ul> <li>Peak service improvements on RTN and FTN routes.</li> <li>On time performance improvements on FTN routes.</li> </ul>			

<sup>\*</sup>Year 1 expansion begins early 2026 following completion of capacity upgrades at the transit operations centre.

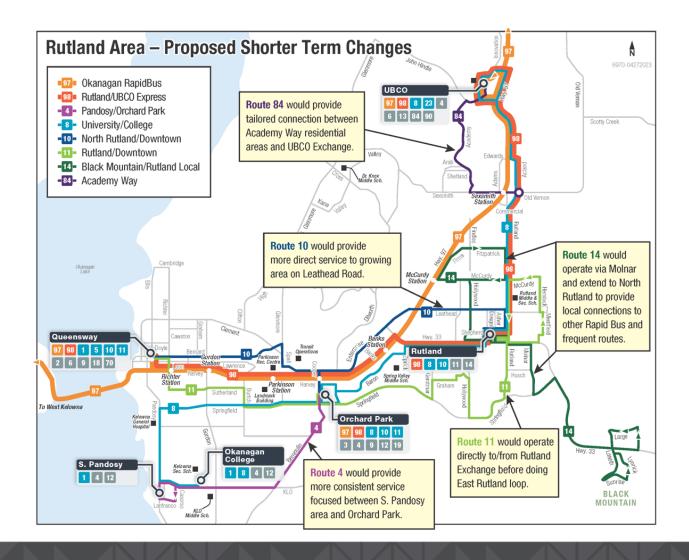
# 98 Rutland/UBCO Express





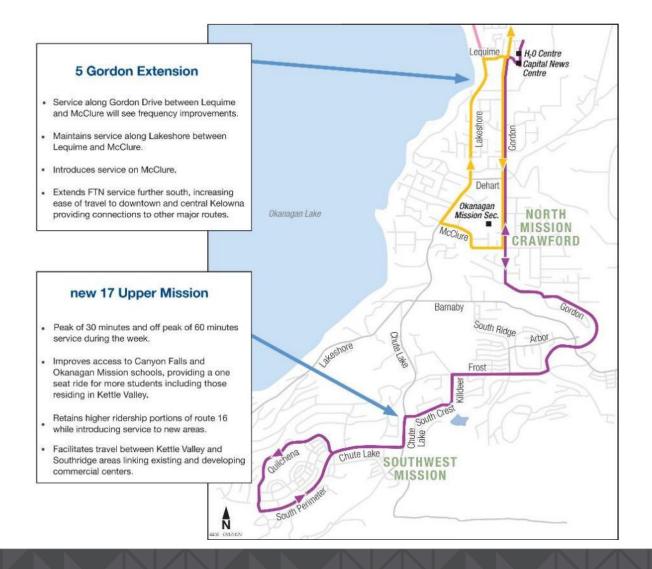
## Rutland Restructure





#### Mission Network Restructure







#### Paratransit Initiatives

AOA Period	Estimated In Service	Annual Hours	Vehicle Requirements	Estimated Annual Revenue	Estimated Annual Total Costs	Estimated Annual Net Municipal Share
2025/26	April 2025	<b>41</b> 5	0	\$829	\$71,087	\$22,850
		Description	Introduce basic weekend custom transit service on Sundays with dedicated HandyDART vehicles.			
2026/27	April 2026	1,040	o	\$2,215	\$144,643	\$45,966
		Description	Expand the HandyDART service hour span of weekday service to reflect Conventional hours of operation.			



## 3-Year Outlook Summary

CONVENTIONAL AND PARATRANSIT 3-YEAR SUMMARY*							
Fiscal Year	Service Type	Est. Annual Revenue*	Est. Annual Total Costs	Est. Annual Net Kelowna Share	Total Net Share		
2025	Conventional	\$0	\$0	\$0	\$17,138		
	Paratransit	\$622	\$53,315	\$17,138			
2026	Conventional	\$575,151	\$4,710,798	\$2,084,689	#2.42.4. <sup>9</sup> 76		
	Paratransit	\$1,869	\$126,254	\$40,187	\$2,124,876		
2027	Conventional	\$290,315	\$2,392,821	\$1,061,554	¢1.072.075		
	Paratransit	\$554	\$36,161	\$11,492	\$1,073,045		
	\$3,215,058						

<sup>\*</sup>Based on current fare rates and BC Transit ridership forecasts. Subject to change pending fare review in 2025.



### Conclusion

► Ridership continues to grow and is at unprecedented levels.

- ➤ Targeted investments in new service are crucial to supporting growth.
- ► This year's program proposes significant investments in new service hours with a return to investments in peak-period service.

