



Meeting Agenda

- ▶ Where we are in the process
- ► Guidance Received from Council

► Review of preferred Options

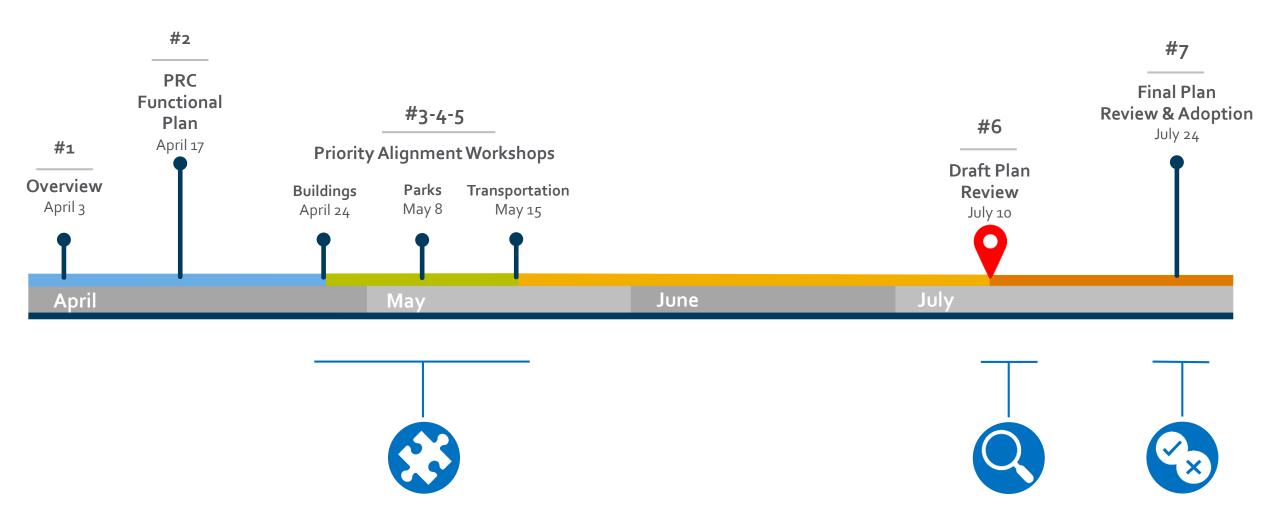
► Overview of Capital Plan

► Cost Centre Highlights






Capital Plan - Touchpoint Timeline





What we heard from Council

- ► Enhanced investment (or accelerated delivery) of pedestrian & traffic safety
- ► Arts & Cultural investment, performing arts centre
- Environmental stewardship, climate, GHG reduction and forest
- ► Recreational facilities expanding and renewal of existi
- ► Improve traffic flow
- ► Affordable housing
- ▶ Partnerships



Preferred Options



▶ Buildings

Recommended

В

Making Progress

Includes:

- Option A
- Capital News Centre expansion
- Community Activity & Daycare Centres
- Performing Arts Centre consult
- Capital Opportunities & Partnerships
- Interim renewal strategy

\$\$

million

▶ Parks

Recommended

В

Making Progress

Includes:

- · Rutland Recreation
- Casorso
- Gallagher
- Chichester Wetland
- Manhattan Point
- Acquisition
- · Renewal programs extended
- Funding for Partnerships

\$\$

million

► Transportation (B+)

Recommended

В

Making Progress

- Increased funding
- Balances needs & resources

Includes:

- Option A
- Frost, Burtch (Springfield to KLO), Glenmore ATC
- Increased safety, capacity, & renewal programs

\$\$


million



10-Year Capital Plan

- ▶ 12 Cost Centres
- ▶ 400 projects
 - Priority 1: Financial Strategy
 - Priority 2: Unfunded needs identified
- ▶ Operating & Maintenance cost forecast
- ► Infrastructure Deficit
- ► Capital investment to support services







Balancing Cost Centres

12 Cost Centres



Capital Plan

10-Year Infrastructure Investment Forecast





\$2.04 Billion investment in new, upgraded & renewed public infrastructure



31%
External Funding
DCCs, partnerships &
grants



70%
investment for Parks,
Buildings, Airport
& Transportation



80%
of citizens satisfied in level & quality of City services

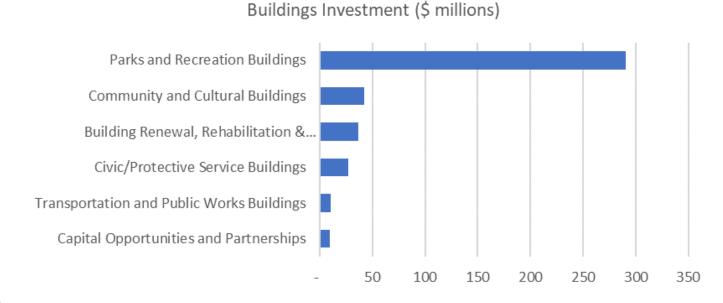
| Cost Centre | • | al Plan illion) | % Total | |
|----------------------|----|--------------------|---------|--|
| Buildings | \$ | 416 | 20% | |
| Transportation | \$ | 373 | 18% | |
| Airport | \$ | 365 | 18% | |
| Parks | \$ | 287 | 14% | |
| Wastewater | \$ | 211 | 10% | |
| Water | \$ | 147 | 7% | |
| Solid Waste | \$ | 73 | 4% | |
| Vehicles | \$ | 53 | 3% | |
| Real Estate | \$ | 46 | 2% | |
| Storm Drainage | \$ | 44 | 2% | |
| Fire | \$ | 14 | 1% | |
| Information Services | \$ | 12 | 1% | |
| TOTAL | \$ | 2,041 | | |

Buildings



Expanding recreational, cultural, & protective services facilities to support a growing community.

- ► Investment
 - \$416 million (20%)
- ▶ Big projects & programs (P1)
 - ▶ PRC Redevelopment
 - CNC Expansion
 - Community Activity Centres
 - Critical Building Renewal
 - North Glenmore Fire Hall
 - City Hall Envelop Renewal
 - Capital Opportunities & Partnerships
 - ▶ Park Washroom Renewal
 - ► Kelowna Community Theatre consultation/design

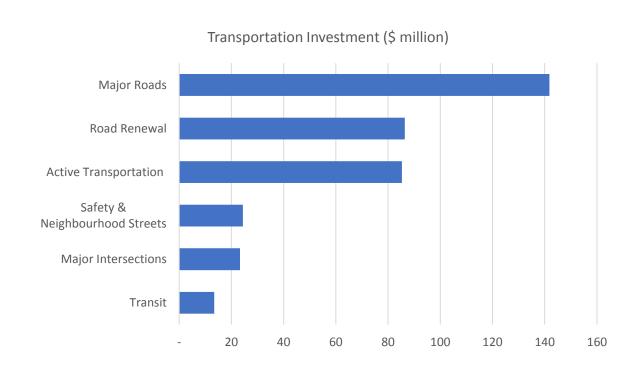






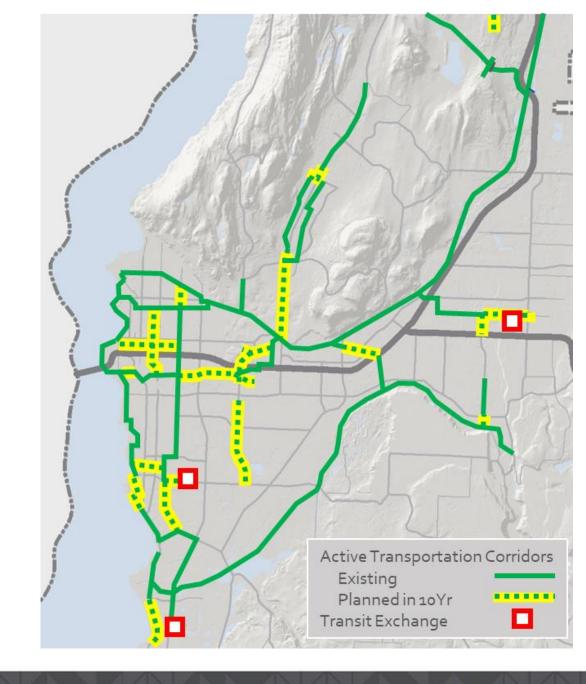
Making it easier for people to get around by vehicle, transit, cycling & walking.

- ▶ Investment
 - \$373 million (18%)
- Big projects & programs (P1)
 - ► Hollywood Extension (Sexsmith John Hindle)
 - ▶ Burtch Rd Extension (Glenmore KLO)
 - Clement 2 Extension (Spall Hwy 33) design
 - Frost Rd Ext. to Chute Lake
 - ► KLO Bridge Replacement
 - Bertram, Rail Trail Greenway, Glenmore ATCs
 - Park/Ride; OC Exchange,
 - Increased safety, capacity & renewal programs.



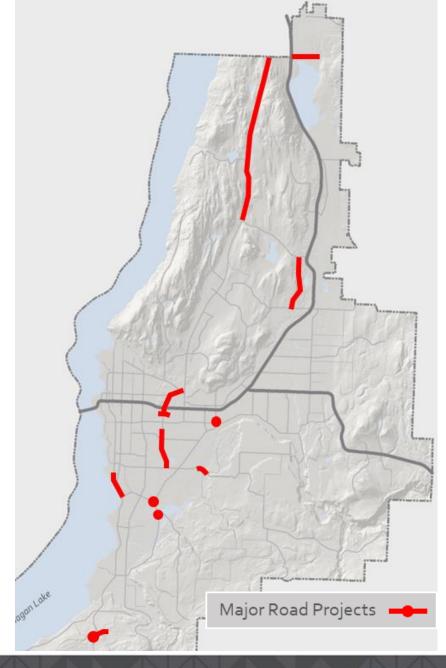
AT & Transit Highlights

- ▶ Pedestrian
 - Increase funding
 - crosswalks
 - traffic calming
 - ▶ safe routes to school
- ► Active Transportation
 - ► Fill gaps in existing bike network
 - Expand outward
- ▶ Transit
 - Major exchange upgrades
 - Partnership with senior government



Road Network Highlights

- Extending
 - ► Hollywood Rd
 - ▶ Frost Rd to Chute Lake Rd
- Widening & extending
 - Burtch Rd
- Safety upgrades & shoulder widening
 - ► Glenmore Rd (N of John Hindle Dr)
- ► Intersection Upgrades
 - ▶ Dilworth / Springfield / Benvoulin
 - ► Casorso Roundabouts
- ▶ Bridge Replacement
 - KLO-Mission Creek Bridge
- ▶ Planning & Design
 - Clement / Highway 33 extension





Kelowna International Airport

Continuing to be Your Link to the World.

- ► Investment
 - > \$365 million (18%)
- ► Big Projects and Programs
 - Airport Terminal Building Expansion
 - Airside Pavement Rehabilitation and Expansion
 - Airport Airside Equipment
 - Airport Combined Operations Building
 - Airport Car Rental Quick Turn Around Facility

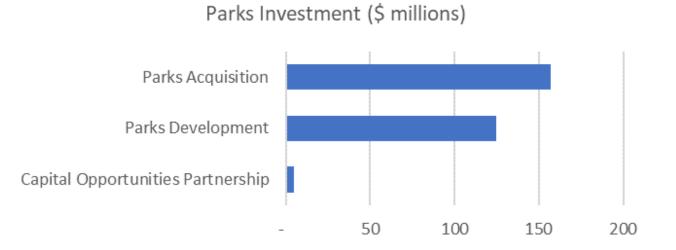


Parks



Creating vibrant, animated spaces for the community to connect, enjoy & experience.

- ► Investment
 - \$287 million (14%)
- ▶ Big projects and programs (P1)
 - Parkland Acquisition
 - ► Glenmore Recreation Future Phases
 - Kerry Park Future Phases
 - Casorso Park
 - City Park Playground Expansion
 - ► Bluebird Beach Park
 - DeHart Park
 - Capital Opportunities & Partnerships Fund
 - Neighbourhood Parks − 1 per year \$2 mill

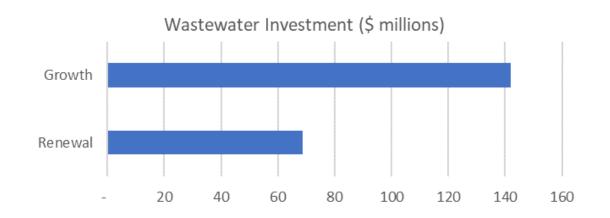


Wastewater



Ensuring environmental stewardship, community preparedness, & resiliency while meeting regulatory requirements.

- ▶ Investment
 - > \$211 million (11%)
- ▶ Big Projects & Programs (P1)
 - ▶ Infrastructure to support growth
 - ▶ infrastructure Renewal
 - Biosolids Digestion
 - Septic removal projects

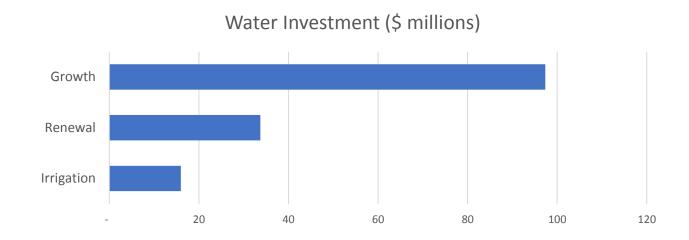


Water



Delivering high-quality drinking water & reliable irrigation water to all City customers.

- ► Investment
 - ▶ \$147 million (7%)
- ▶ Big Projects & Programs (P1)
 - Water infrastructure to support growth
 - ► Renewal of water infrastructure
 - Irrigation







Solid Waste

Operating a progressive, environmentally-aware site to manage, reduce, & divert waste that considers today's regional needs & future demands.

- ▶ Investment
 - ▶ \$73 million (4%)
- ▶ Big Projects and Programs (P1)
 - ► Expansion of the landfill footprint
 - Stockpiles and Reprocessing Areas
 - New stormwater management program







Utilizing natural & engineered solutions to improve resiliency, flood mitigation, & water quality in a changing climate.

- ▶ Investment
 - ▶ \$44 million (2%)
- ▶ Big Projects and Programs (P1)
 - ▶ Mill Creek Flood Protection
 - Renewal of drainage infrastructure

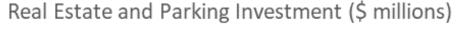


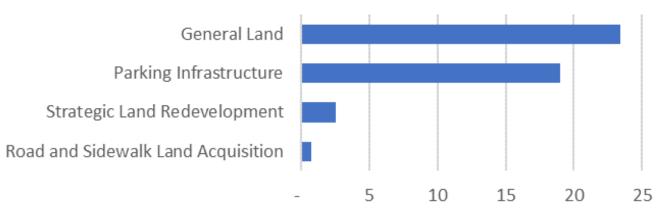




Investing in strategic land acquisition & providing state-of-the-art, well-maintained parking facilities.

- ► Investment
 - ▶ \$46 million (2%)
- ▶ Big Projects and Programs (P1)
 - General Land Acquisition
 - Parking Infrastructure
 - Strategic Land Redevelopment



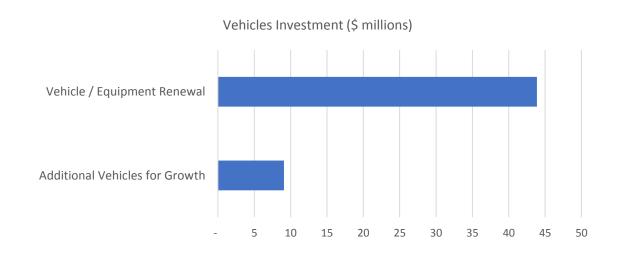






Maintaining a reliable, sustainable fleet while Going Green & reducing GHGs.

- ▶ Investment
 - ▶ \$53 million (3%)
- ▶ Big Projects & Programs (P1)
 - Vehicle & Equipment Renewal
 - Additional vehicles to support growth



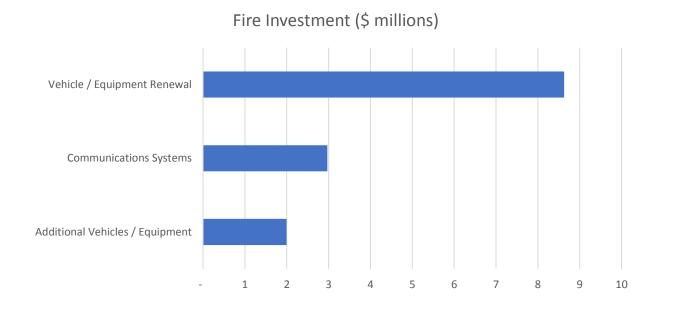




Fire

Responding to calls with well-trained personnel equipped with the necessary equipment & tools when the community needs it the most.

- ▶ Investment
 - ▶ \$14 million (1%)
- ▶ Big Projects & Programs (P1)
 - New fire trucks and equipment to support growth
 - ▶ Vehicle/Equipment Renewal
 - Communication Systems





Information Services

Transforming into a digital-first City by supporting hardware, software, & system infrastructure.

- ► Investment
 - ▶ \$12 million (1%)
- ▶ Big Projects & Programs (P1)
 - ► Front Office Equipment
 - Server and Data Storage
 - Major System Projects
 - Communications Network & Fibre Optics

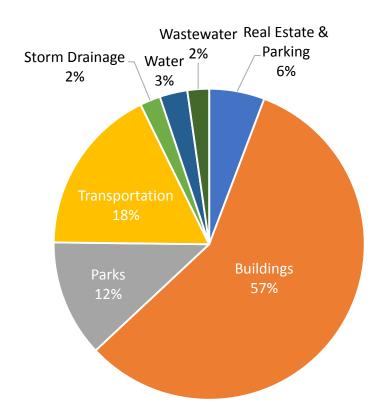




Infrastructure Deficit

- ▶ Unfunded portion of P₂ projects
 - ► Infrastructure Deficit = P2's less external funding
 - ▶ \$802 M \$190 M = \$612 M

| | 2018 | 2019 | 2020 | 2021 | 2022 | 2023 |
|------------------------|-------|-------|-------|-------|-------|-------|
| ID (\$millions) | \$463 | \$396 | \$388 | \$430 | \$610 | \$612 |
| ID % of funded capital | 44% | 31% | 29% | 29% | 37% | 30% |







Questions?

For more information, visit **kelowna.ca**.

