KIRSCHNER MOUNTAIN PHASE 6

2980 GALLAGHER RD.

77 TOWNHOME UNITS REZONING + DEVELOPMENT PERMIT



LOCATION MAP



CONSULTANTS: ARCHITECTURAL: LANDSCAPE: GTA ARCHITECTURE LTD. CTQ CONSULTANTS LTD. A0.0 COVER SHEET CONTACT: GARRY TOMPOROWSKI **CONTACT: FRANK POHLAND** A0.1 SITE PHOTOS 243 - 1889 SPRINGFIELD ROAD 1334 SAINT PAUL STREET. A0.2 BUILDING PERSPECTIVES KELOWNA, B.C., V1V 1S9 KELOWNA, BC V1Y 2E1 A1.0 SITE PLAN PHONE: (250) 979-1668, FAX: (250) 979-4366 PHONE: 250.979.1221 ext. 115 EMAIL: garry@gtarch.ca EMAIL: FPohland@ctqconsultants.ca A1.2 CROSS SITE SECTIONS A1.3 CROSS SITE SECTIONS **SURVEYOR: RUNNALLS DENBY.** CONTACT: ROB MCDONALD 259A LAWRENCE AVE, KELOWNA, BC V1Y 6L2 PHONE: (250) 763-7322 EMAIL: rob@runnallsdenby.com CIVIL: CTQ CONSULTANTS LTD. **CONTACT: DAVE CULLEN** 1334 SAINT PAUL STREET KELOWNA, BC V1Y 2E1 PHONE: 250.979.1221 ext. 120 EMAIL: DCullen@ctqconsultants.ca SYMBOL LEGEND: GRID LINE: —DRAWING NUMBER **BUILDING SECTION** REFERENCE MARKER DETAIL REFERENCE —ASSEMBLY TYPE ASSEMBLY TYPE REFERENCE ─ STRUCTURAL MATERIAL

LIST OF DRAWINGS:

(TRIPLEX)

(FIVEPLEX)

GRADING

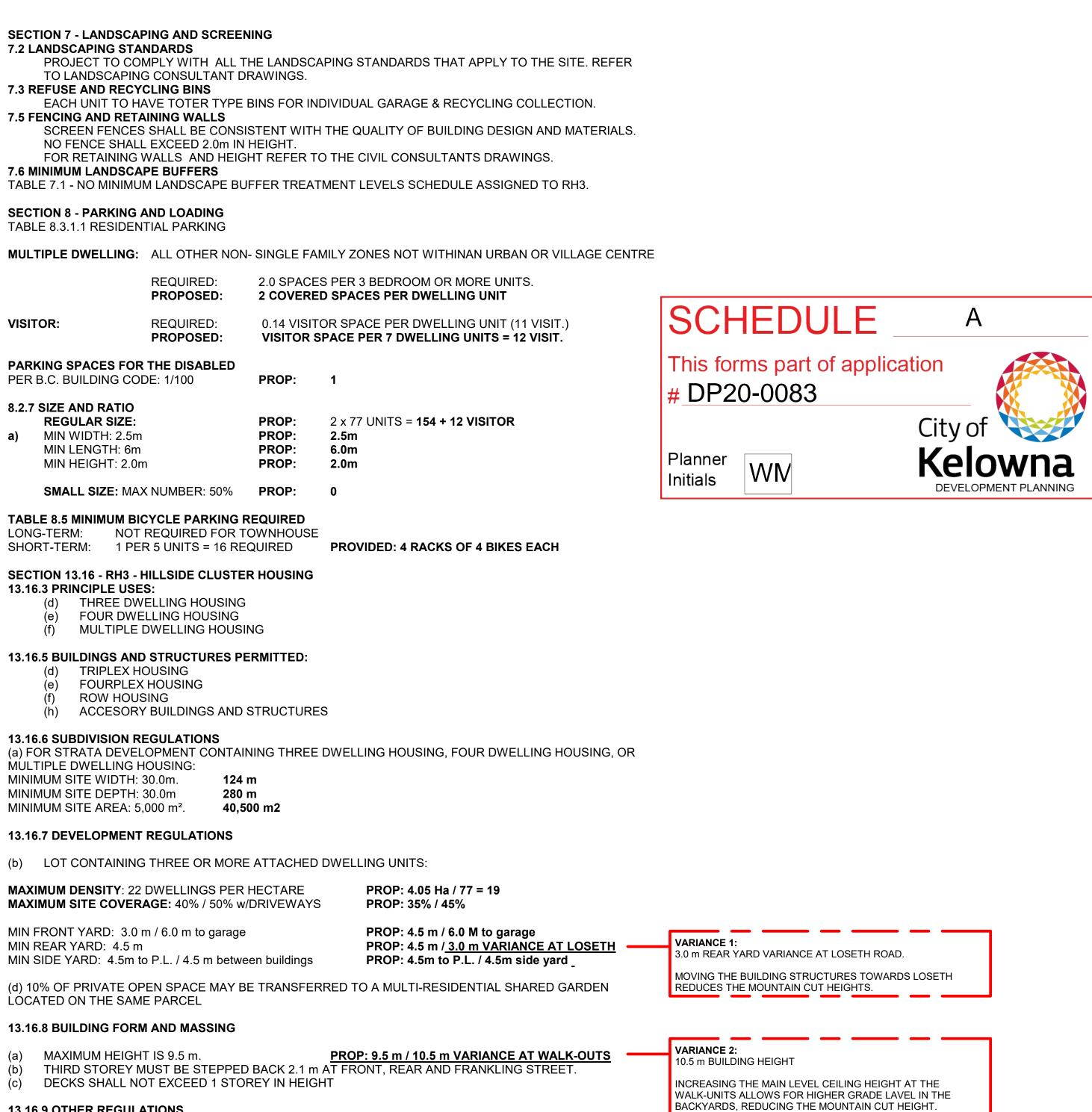
VISITOR: A1.1 LONGITUDINAL SITE SECTIONS A2.1 BUILDINGS ON LEVELED GRADING FLOOR PLANS (FOURPLEX) A2.2 BUILDINGS ON FULL STOREY BENCHED GRADING FLOOR PLANS. WALK-OUT A2.3 BUILDINGS ON HALF STOREY BENCHED GRADING FLOOR PLANS. SPLIT A3.1 LEVEL GRAD. MID-LEVEL FLOOR PLAN A3.2 LEVEL GRAD. END-UNIT FLOOR PLAN A3.3 WALK OUT. MID-UNIT FLOOR PLAN A3.4 WALK OUT. END-UNIT FLOOR PLAN A3.5 SPLIT LEVEL. MID-UNIT FLOOR PLAN A3.6 SPLIT LEVEL. END-UNIT FLOOR PLAN A4.1 ELEVATIONS. BUILDINGS ON LEVELED A4.2 ELEVATIONS. BUILDINGS ON FULL STOREY BENCHED GRAD. (WALK-OUT) A4.3 ELEVATIONS. BUILDINGS ON HALF STOREY BENCHED GRADING (SPLIT) A5.1 SECTIONS TYPICAL - HEIGHT VARIANCE

13.16.9 OTHER REGULATIONS

(a) VEHICLE PARKING NOT PERMITTED BETWEEN BUILDINGS - WITHN THE 4.5 M SIDE YARD SETBACK.

CITY OF KELOWNA ZONING BYLAW NO. 8000 ANALYSIS:

FLOOR AREAS PER UNIT TYPE (G.F.A.) SQ.FT.: PROJECT INFO: **UNIT COUNT:** LEVEL GRADE MID-UNIT: 17 LEVEL GRADE MID-UNIT: GROUND: 288 (+600) SECOND: 894 THIRD: 854 **TOTAL**: 2,036 LEVEL GRADE END-UNIT: 16 LEVEL GRADE END-UNIT: **TOTAL:** 2,026 CIVIL ADDRESS: 2980 GALLAGHER RD. WALK-OUT MID-UNIT: **LEGAL DESCRIPTION**: KID: 820186; PLAN#: 71697; LOT#; 1 WALK-OUT MID-UNIT: GROUND: 288 (+600) SECOND: 894 THIRD: 854 **TOTAL:** 2,036 WALK-OUT END-UNIT: GROUND: 361 (+540) SECOND: 776 **TOTAL:** 1,857 SPLIT MID-UNIT: SPLIT MID-UNIT: GROUND: 608 (+453) SECOND: 906 **TOTAL:** 1,514 **EXISTING LEGAL USE: VACANT** SPLIT END-UNIT: GROUND: 690 (+411) SECOND: 897 SPLIT END-UNIT: **TOTAL:** 1,587 **UNIT TOTAL**: **CURRENT ZONING:** A1 - Agriculture 1 RH3 - Hillside Cluster Housing **PROPOSED ZONING:** TOTAL FLOOR AREA (G.F.A.) SQ.FT.:: VARIES / HIILSIDE **GRADES:** LEVEL GRADE MID-UNIT: 17 X 2,036 = 34,612 4.05 Ha = 40,500 m2 LOT AREA: LEVEL GRADE END-UNIT: 16 X 2,026 = 32,416 WALK-OUT MID-UNIT: $15 \times 2,036 = 30,540$ NUMBER OF BUILDINGS: 19 RESIDENTIAL + 1 AMENITY SPLIT MID-UNIT: 7 X 1,514 = 10,598 SPLIT END-UNIT: $6 \times 1,587 = 9,522$ TOTAL = 147, 400



- THIS DRAWING MUST NOT BE SCALED.

VERIFY ALL DIMENSIONS AND DATUMS PRIOR TO COMMENCEMENT OF WORK. REPORT ALL ERRORS AND OMMISIONS

VARIATIONS AND MODIFICATIONS ARE NOT ALLOWED WITHOUT WRITTEN PERMISSION

THIS DRAWING IS THE EXCLUSIVE PROPERTY OF THE ARCHITECT. - ANY REPRODUCTION MUST BEAR THEIR

NAME AS ARCHITECT.

FOR REZONING AND DEV. **PERMIT**

20.02.2020 CP FOR RZ + DP 08.11.2018 CP FOR CLIENT REVIEW 29.03.2018 CP CONCEPT DESIGN

IO. DATE BY DESCRIPTION

ESIGN CONSULTANT

GTA ARCHITECTURE LTD.

243 1889 SPRINGFIELD ROAD Kelowna, British Columbia. TELEPHONE: (250)979-1668

DEVELOPED BY:

KIRSCHNER MOUNTAIN

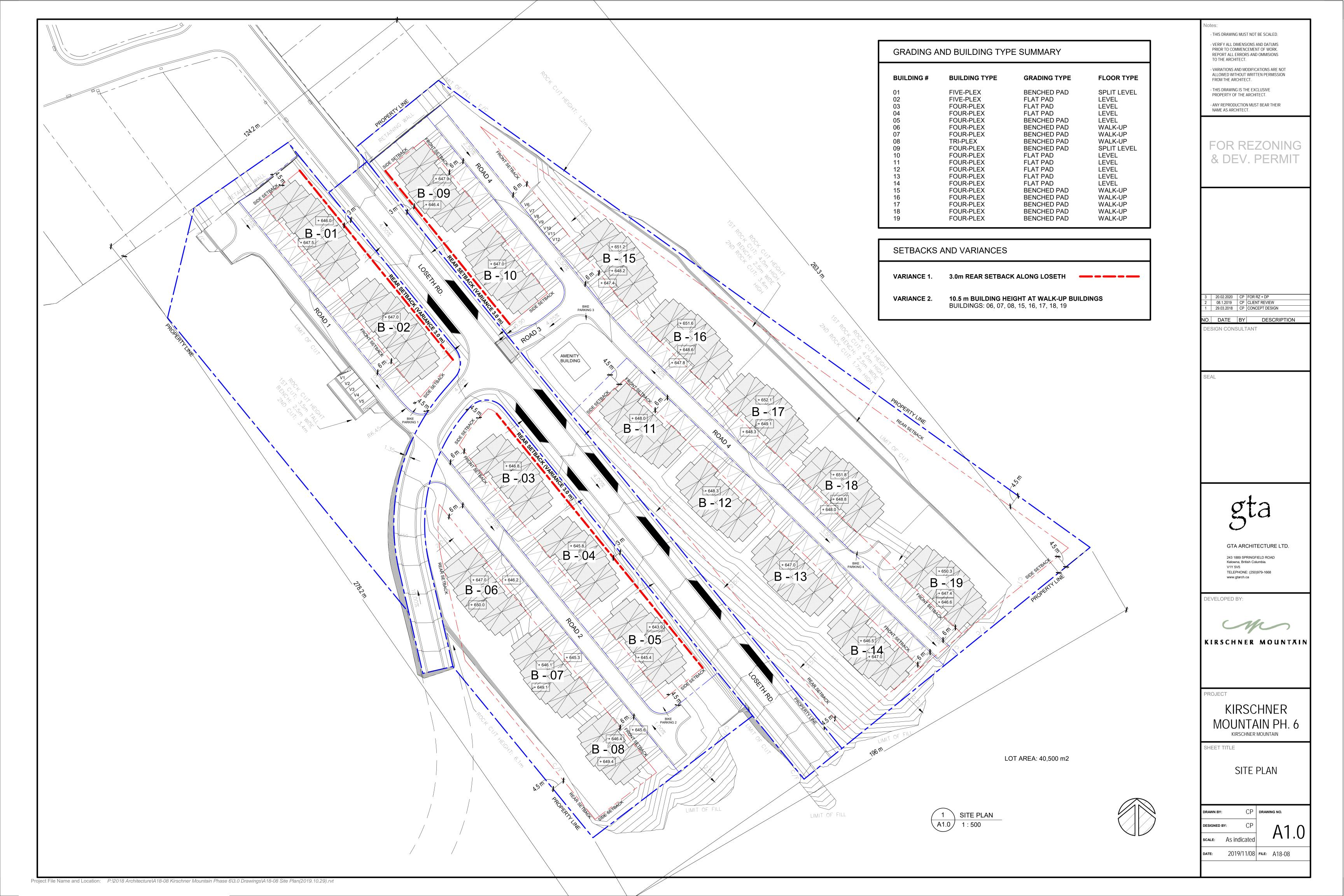
KIRSCHNER MOUNTAIN PH. 6 Enter address here

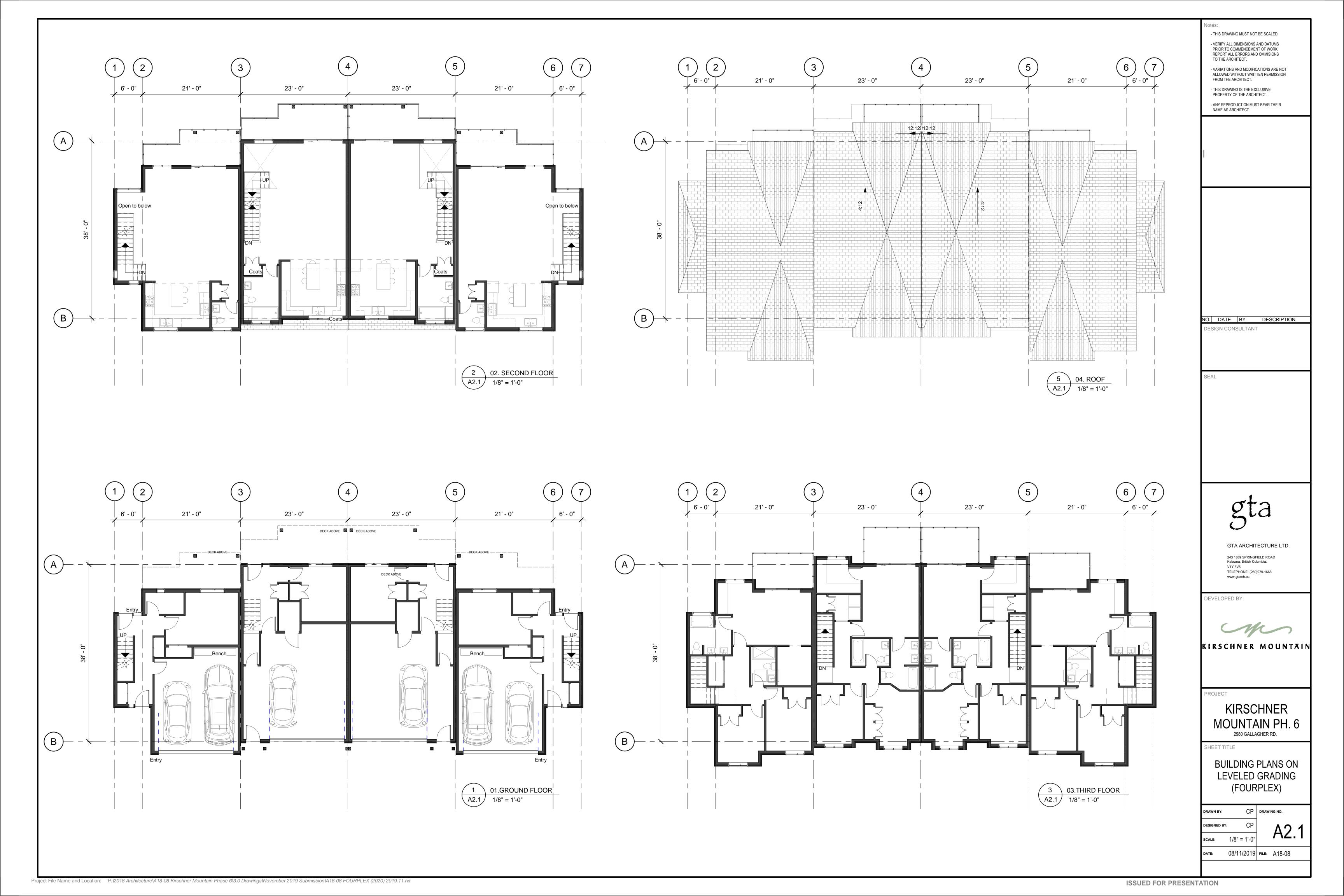
COVER SHEET

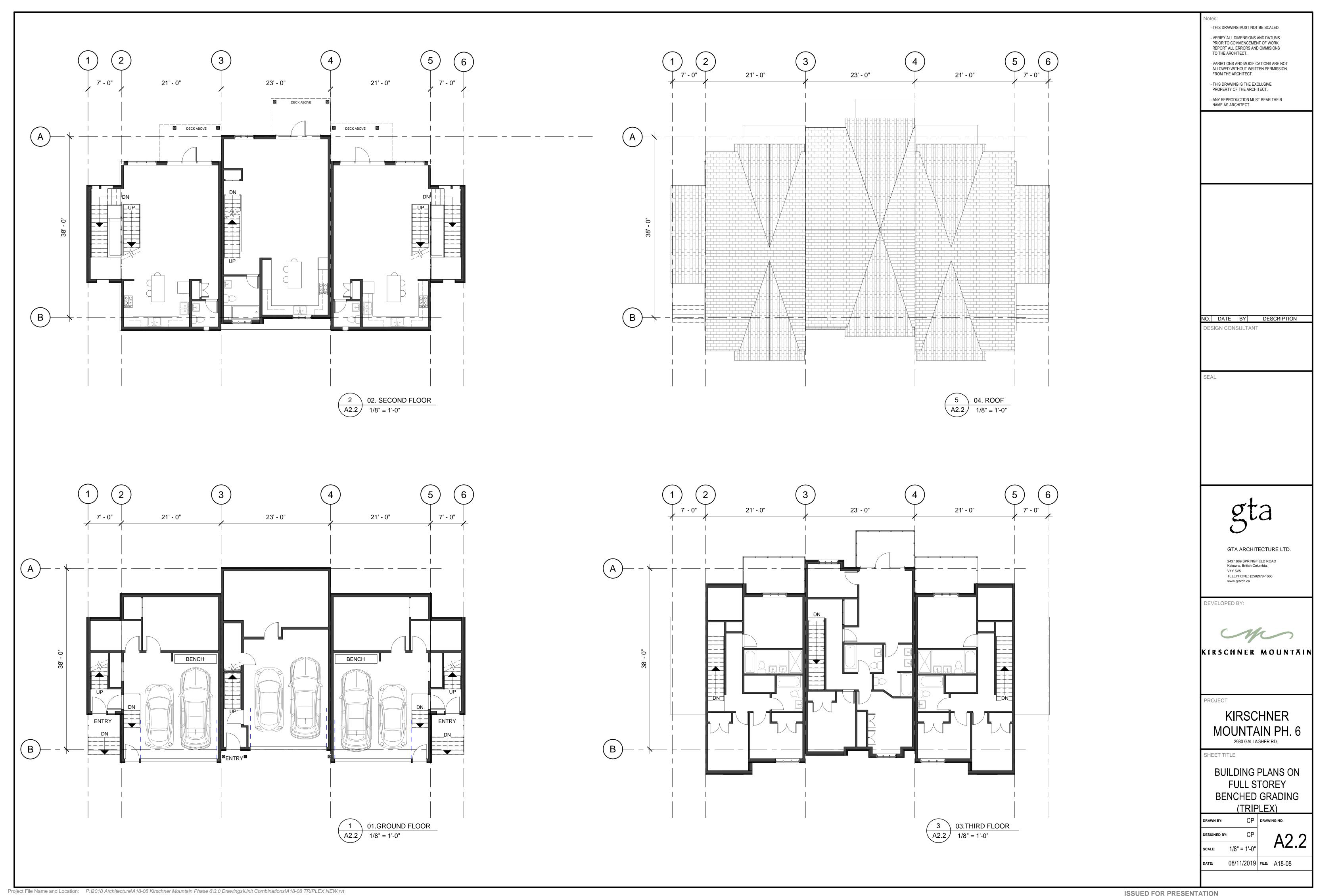
DRAWN BY: Author Drawing No.

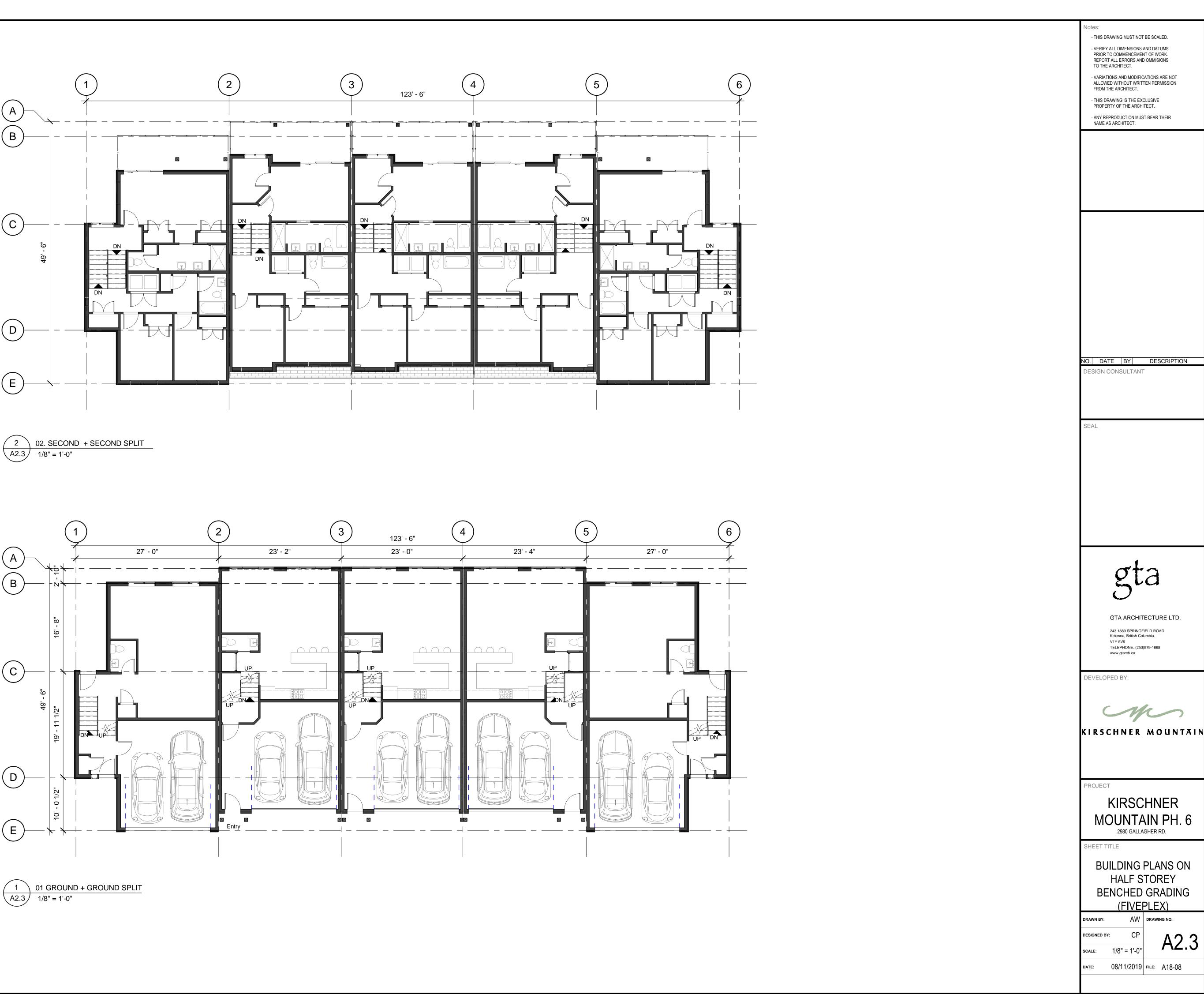
Designed BY: Designer 12" = 1'-0"

19/12/2018 FILE: 0001









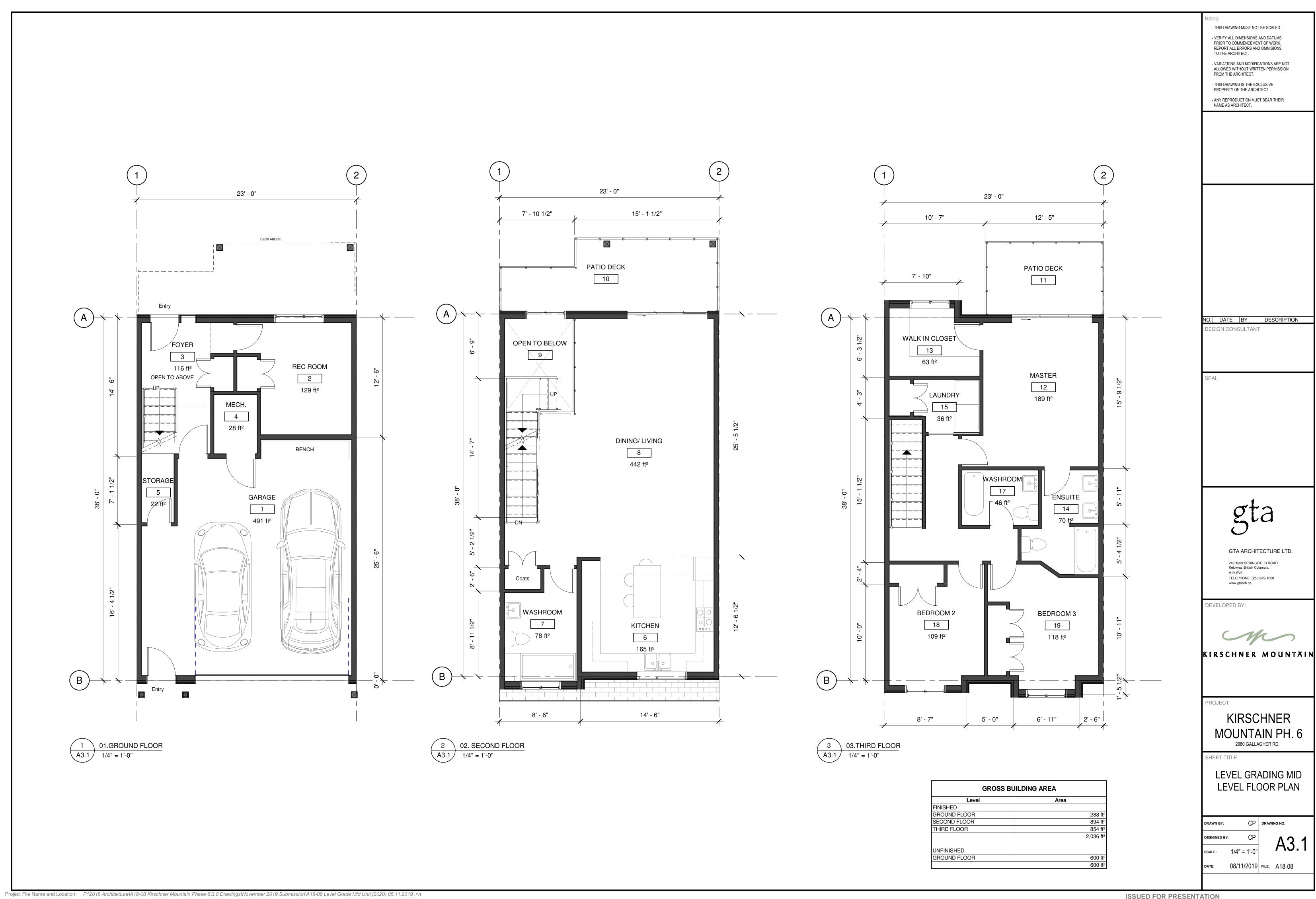
Project File Name and Location: P:\2018 Architecture\A18-08 Kirschner Mountain Phase 6\3.0 Drawings\Unit Combinations\A18-08 FIVEPLEX SPLIT NEW.rvt

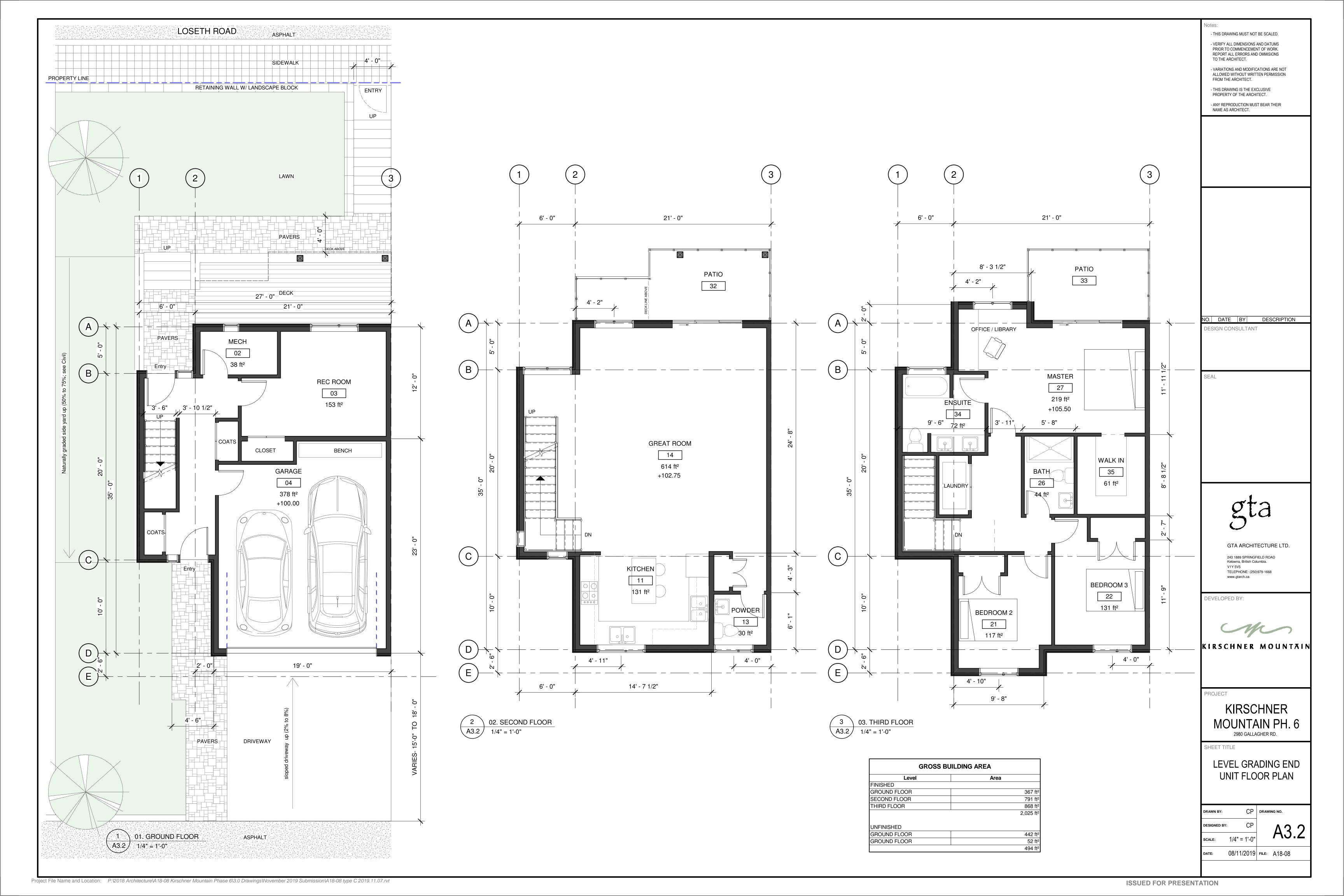
ISSUED FOR PRESENTATION

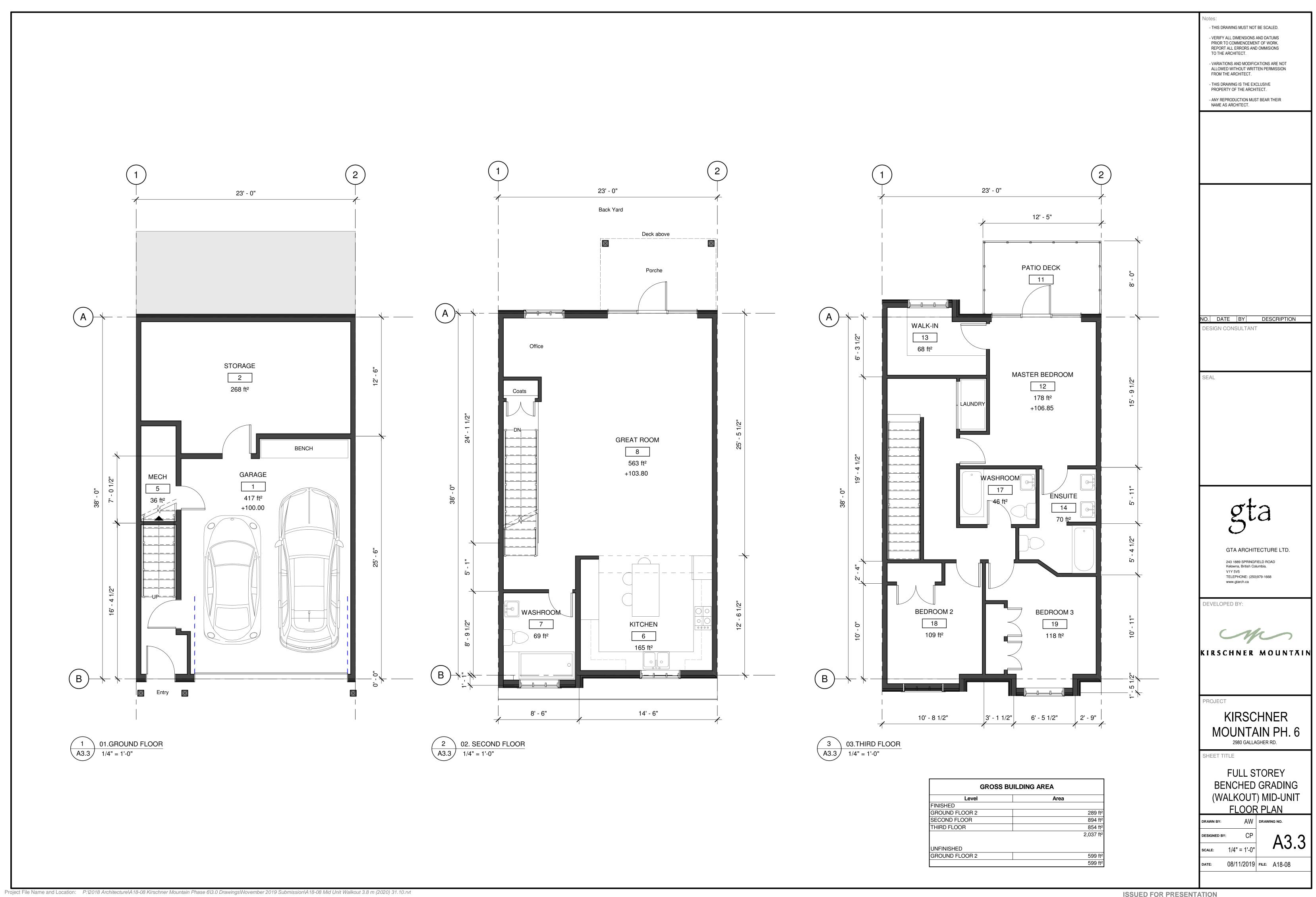
2980 GALLAGHER RD.

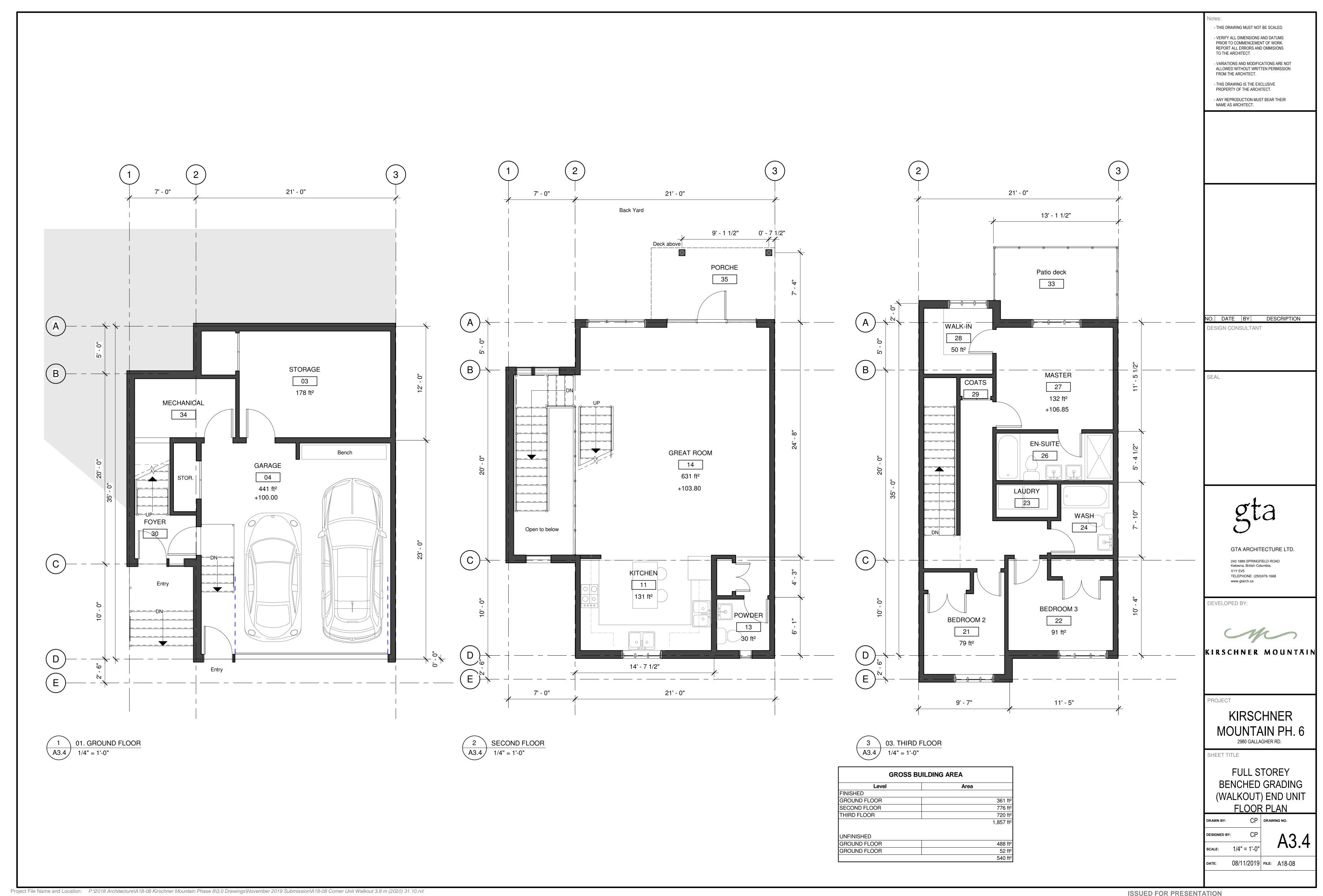
(FIVEPLEX)

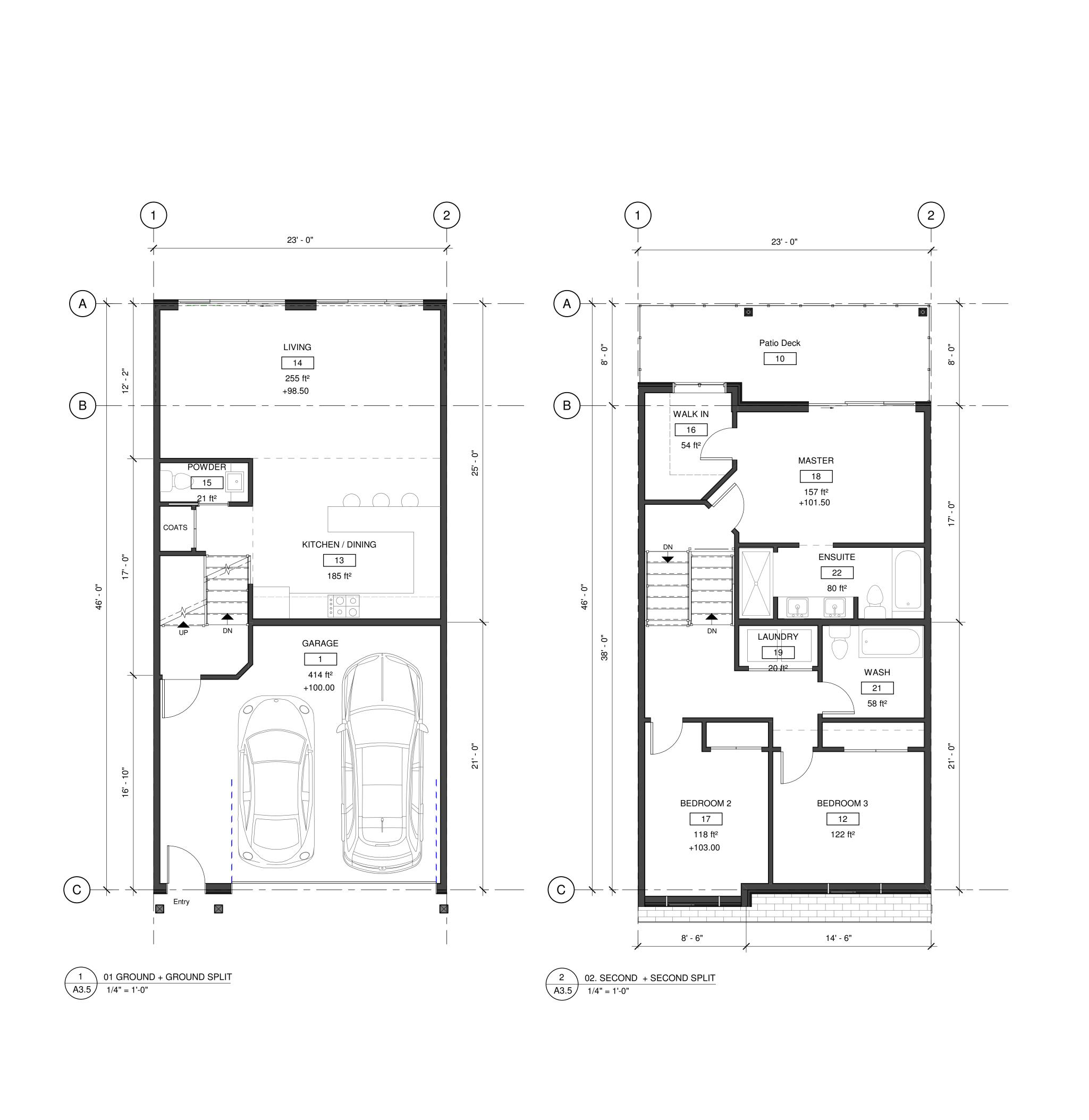
AW DRAWING NO.











Project File Name and Location: P:\2018 Architecture\A18-08 Kirschner Mountain Phase 6\3.0 Drawings\November 2019 Submission\A18-08 type A Split.rvt

 GROSS BUILDING AREA

 Level
 Area

 FINISHED
 608 ft²

 GROUND FLOOR
 906 ft²

 SECOND FLOOR
 906 ft²

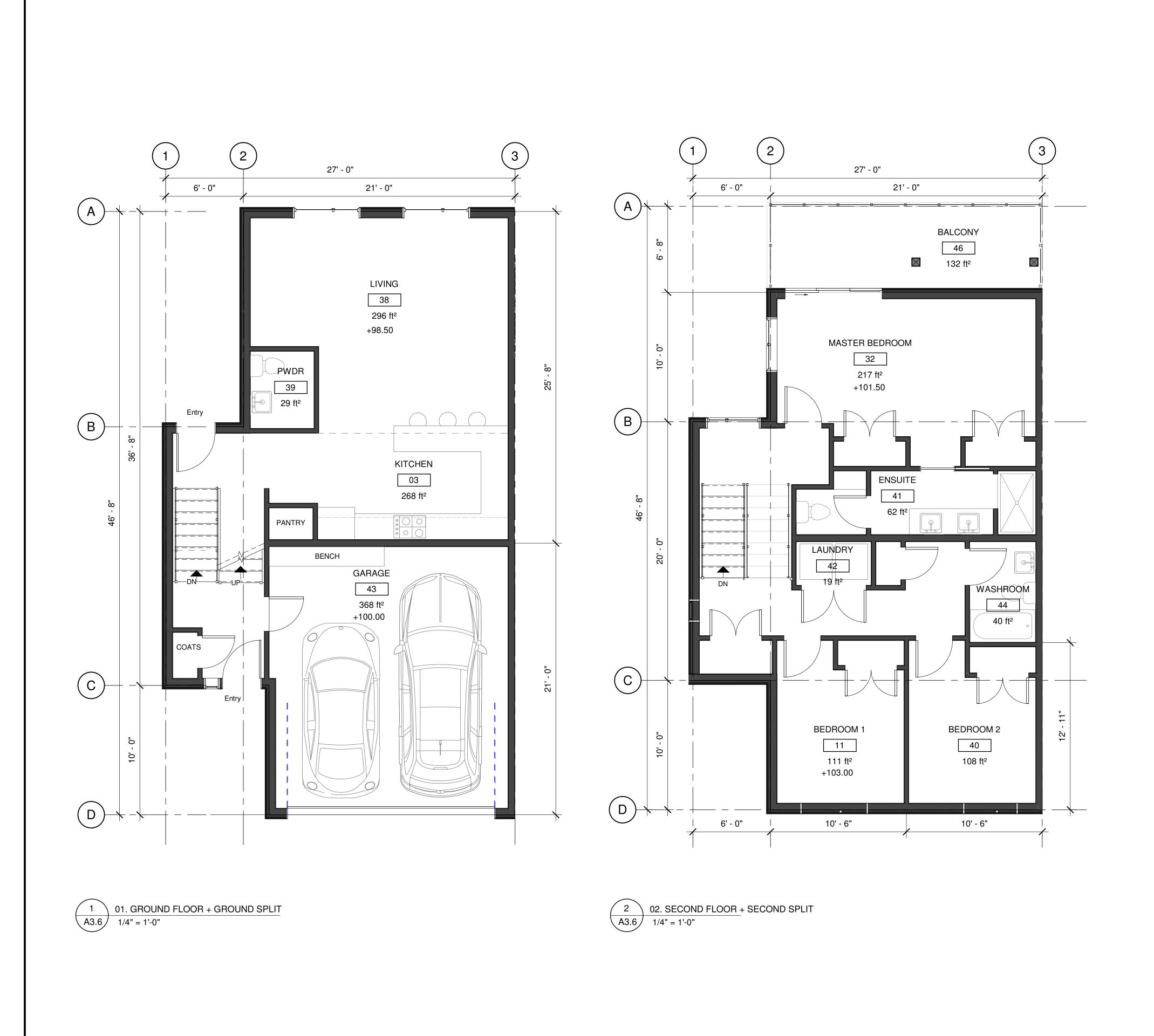
 UNFINISHED
 453 ft²

 GROUND FLOOR
 453 ft²

 453 ft²
 453 ft²

- THIS DRAWING MUST NOT BE SCALED. - VERIFY ALL DIMENSIONS AND DATUMS PRIOR TO COMMENCEMENT OF WORK.
REPORT ALL ERRORS AND OMMISIONS TO THE ARCHITECT. - VARIATIONS AND MODIFICATIONS ARE NOT ALLOWED WITHOUT WRITTEN PERMISSION FROM THE ARCHITECT. - THIS DRAWING IS THE EXCLUSIVE PROPERTY OF THE ARCHITECT. - ANY REPRODUCTION MUST BEAR THEIR NAME AS ARCHITECT. NO. DATE BY DESCRIPTION DESIGN CONSULTANT GTA ARCHITECTURE LTD. 243 1889 SPRINGFIELD ROAD Kelowna, British Columbia. TELEPHONE: (250)979-1668 DEVELOPED BY: KIRSCHNER MOUNTAIN PROJECT KIRSCHNER MOUNTAIN PH. 6 2980 GALLAGHER RD. SHEET TITLE HALF STOREY BENCHED GRADING (SPLIT) MID UNIT FLOOR PLAN AW DRAWING NO. 1/4" = 1'-0"

DATE: 08/11/2019 FILE: A18-08



GROSS BUILDING AREA				
Level	Area			
FINISHED				
GROUND FLOOR	690 ft ²			
SECOND FLOOR	897 ft ²			
	1,588 ft²			
UNFINISHED				
GROUND FLOOR	411 ft²			
	411 ft²			

- VERIFY ALL DIMENSIONS AND DATUMS PRIOR TO COMMENCEMENT OF WORK. REPORT ALL ERRORS AND OMMISIONS TO THE ARCHITECT. - VARIATIONS AND MODIFICATIONS ARE NOT ALLOWED WITHOUT WRITTEN PERMISSION FROM THE ARCHITECT. - THIS DRAWING IS THE EXCLUSIVE PROPERTY OF THE ARCHITECT. - ANY REPRODUCTION MUST BEAR THEIR NAME AS ARCHITECT. NO. DATE BY DESCRIPTION DESIGN CONSULTANT GTA ARCHITECTURE LTD. 243 1889 SPRINGFIELD ROAD Kelowna, British Columbia. TELEPHONE: (250)979-1668 DEVELOPED BY: PROJECT

- THIS DRAWING MUST NOT BE SCALED.

KIRSCHNER MOUNTAIN

KIRSCHNER MOUNTAIN PH. 6 2980 GALLAGHER RD.

SHEET TITLE

HALF STOREY BENCHED GRADING (SPLIT) END UNIT **FLOOR PLAN**

CP DRAWING NO. 1/4" = 1'-0" DATE: 08/11/2019 FILE: A18-08

2 08.11.2018 CP FOR CLIENT REVIEW 1 29.03.2018 CP CONCEPT DESIGN NO. DATE BY DESCRIPTION DESIGN CONSULTANT

- THIS DRAWING MUST NOT BE SCALED.

- VERIFY ALL DIMENSIONS AND DATUMS PRIOR TO COMMENCEMENT OF WORK. REPORT ALL ERRORS AND OMMISIONS

- VARIATIONS AND MODIFICATIONS ARE NOT ALLOWED WITHOUT WRITTEN PERMISSION FROM THE ARCHITECT.

- THIS DRAWING IS THE EXCLUSIVE PROPERTY OF THE ARCHITECT.

NAME AS ARCHITECT.

- ANY REPRODUCTION MUST BEAR THEIR

SCHEDULE This forms part of application # DP20-0083

Planner

LEVELED GRADING / FOURPLEX - SIDE FACADE

LEVELED GRADING / FOURPLEX - REAR FACADE

LEVELED GRADING / FIVEPLEX - FRONT FACADE

GTA ARCHITECTURE LTD.

243 1889 SPRINGFIELD ROAD Kelowna, British Columbia. TELEPHONE: (250)979-1668

DEVELOPED BY:

KIRSCHNER MOUNTAIN

PROJECT KIRSCHNER MOUNTAIN PH. 6


Enter address here

ELEVATIONS. BUILDINGS ON LEVELED GRADING

DRAWN BY: CP/AW DRAWING NO. 12" = 1'-0" 09/11/19 FILE: 0001


LEVELED GRADING / FIVEPLEX - SIDE FACADE B-02

B-02



LEVELED GRADING / FIVEPLEX - REAR FACADE

LEVELED GRADING / FOURPLEX - FRONT FACADE



B-02



B-03, B-04, B-10, B-11, B12, B13, B14

NOTE: CLADDING ACCENT COLOUR VARIES FROM BUILDING TO BUILDING

B-03, B-04, B-10, B-11, B12, B13, B14 NOTE: CLADDING ACCENT COLOUR VARIES FROM BUILDING TO BUILDING

Project File Name and Location: P:\2018 Architecture\A18-08 Kirschner Mountain Phase 6\3.0 Drawings\A18-08 Kirschner Mountain COVER REND ELEV.rvt

B-03, B-04, B-10, B-11, B12, B13, B14


NOTE: CLADDING ACCENT COLOUR VARIES FROM BUILDING TO BUILDING



+103.8 m

FULL STOREY BENCHED GRADING (WALK-OUT) / TRIPLEX SIDE FACADE +100.0 m

B-08



B-08



B-06, B-07, B-15, B-16, B-17, B-18, B-19 NOTE: CLADDING ACCENT COLOUR VARIES FROM BUILDING TO BUILDING

FULL STOREY BENCHED GRADING (WALK-OUT) / TRIPLEX - FRONT FACADE



B-06, B-07, B-15, B-16, B-17, B-18, B-19 NOTE: CLADDING ACCENT COLOUR VARIES FROM BUILDING TO BUILDING

FULL STOREY BENCHED GRADING (WALK-OUT) / FOURPLEX - REAR FACADE



B-06, B-07, B-15, B-16, B-17, B-18, B-19 NOTE: CLADDING ACCENT COLOUR VARIES FROM BUILDING TO BUILDING

FULL STOREY BENCHED GRADING (WALK-OUT) / FOURPLEX - FRONT FACADE

- VARIATIONS AND MODIFICATIONS ARE NOT ALLOWED WITHOUT WRITTEN PERMISSION FROM THE ARCHITECT.

- THIS DRAWING IS THE EXCLUSIVE PROPERTY OF THE ARCHITECT. - ANY REPRODUCTION MUST BEAR THEIR NAME AS ARCHITECT.

- THIS DRAWING MUST NOT BE SCALED.

- VERIFY ALL DIMENSIONS AND DATUMS PRIOR TO COMMENCEMENT OF WORK. REPORT ALL ERRORS AND OMMISIONS

2 08.11.2018 CP FOR CLIENT REVIEW 1 29.03.2018 CP CONCEPT DESIGN

NO. DATE BY DESCRIPTION DESIGN CONSULTANT

GTA ARCHITECTURE LTD.

TELEPHONE: (250)979-1668

243 1889 SPRINGFIELD ROAD Kelowna, British Columbia.

DEVELOPED BY:

KIRSCHNER MOUNTAIN

PROJECT

KIRSCHNER MOUNTAIN PH. 6 Enter address here

ELEVATIONS. **BUILDINGS ON FULL** STOREY BENCHED GRADING (WALK-OUT)


DRAWN BY: Author Drawing No. Designer Designer 12" = 1'-0" 10/11/18 FILE: 0001

ISSUED FOR PRESENTATION













- THIS DRAWING MUST NOT BE SCALED.

- VERIFY ALL DIMENSIONS AND DATUMS PRIOR TO COMMENCEMENT OF WORK. REPORT ALL ERRORS AND OMMISIONS

- VARIATIONS AND MODIFICATIONS ARE NOT ALLOWED WITHOUT WRITTEN PERMISSION FROM THE ARCHITECT.

- THIS DRAWING IS THE EXCLUSIVE PROPERTY OF THE ARCHITECT.

- ANY REPRODUCTION MUST BEAR THEIR

2 08.11.2018 CP FOR CLIENT REVIEW 1 29.03.2018 CP CONCEPT DESIGN

NO. DATE BY DESCRIPTION

DESIGN CONSULTANT

TO THE ARCHITECT.

NAME AS ARCHITECT.

GTA ARCHITECTURE LTD.

243 1889 SPRINGFIELD ROAD

Kelowna, British Columbia. TELEPHONE: (250)979-1668

DEVELOPED BY:

KIRSCHNER MOUNTAIN

PROJECT

KIRSCHNER MOUNTAIN PH. 6 Enter address here

SHEET TITLE ELEVATIONS. **BUILDINGS ON HALF** STOREY BENCHED **GRADING (SPLIT)**

DRAWN BY: Author Drawing No. Designed by: Designer

12" = 1'-0"

10/10/18 FILE: 0001

HALF STOREY BENCHED GRADING (SPLIT) / FOURPLEX - REAR FACADE



B-05, B-09

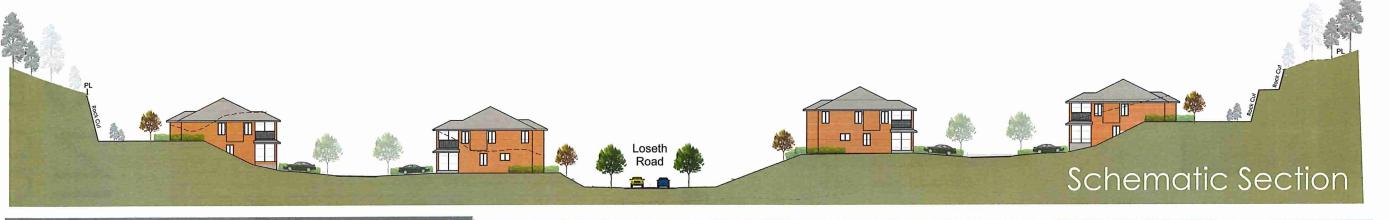
NOTE: CLADDING ACCENT COLOUR VARIES FROM BUILDING TO BUILDING

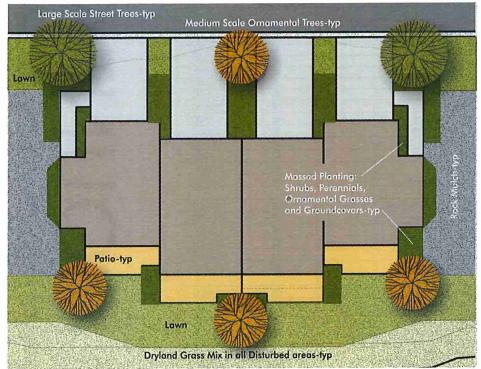
Project File Name and Location: P:\2018 Architecture\A18-08 Kirschner Mountain Phase 6\3.0 Drawings\A18-08 Kirschner Mountain COVER REND ELEV.rvt

NOTE: CLADDING ACCENT COLOUR VARIES FROM BUILDING TO BUILDING

B-05, B-09











Townhomes represented as simple blocks see Architectural Drawings

PHASE











Coniferous Trees 1.8m ht









Medium Scale Ornamental Trees 60MM CAL

SHRUBS, GRASSES, PERENNIALS MIN # 2 POT



	Proposed Plant List -Kirschn	er Mountain Phase 6		
Symbol.	Botanical Name	Common Name	Size	Spacin
NIN/L				
	Acer rubrum 'Red Sunset'	Red Sunset Maple	75mm cal	
	Gleditsia triacanthos inermis "Skyline"	Skyline Honeylocust	75mm cal	
	Populus tremuloides	Trembling Aspen	60mm cal	
	Cercis canadensis	Eastern Redbud	60mm cal	
A Property of the Party of the	Magnolia stellata	Star Magnolia	tree form 60 mm cal	
STATE OF	Pyrus calleryanna "Chanticlear"	Chanticlear Pear	60mm cal	
	Syringa reticulata 'Ivory Silk'	Nory Silk Tree Lilac	60 mm cal	
	Pinus ponderosa	Ponderosa Pine	1.8 m ht, B&B	
	Pseudotsuga menziesii	Douglas Fir	1.8 m ht, B&B	
	Cornus sericea	Red Twig Dogwood	#2	1.2m O
	Euonymus alata compacta	Dwarf Burning Bush	#2	1.2m O
_	Forsythia x courtasol 'Gold Tide' (yellow)	Gold Tide Forsythia	#2	1.2m O
	Hosta "El Nino"	El Nino Hosta	#2	1.0m O
	Kerria japonica Mahonia aquifolium	Japanese Kerria	#2	1.2m O
	Paxistima canbvi	Oregon Grape Cliff Green	#2	1.0m O
	Philadelphus lewisii 'Blizzzard'		#2	1.2m O
		Blizzard Mockorange	#2	2.0m O
	Pinus mugo pumilio	Dwarf Mugo Pine	#2	1.2m O
-	Potentilla fruiticosa "Red Ace"	Red Ace Potentilla	#2	1.2m O
	Rosa 'meicoublan	White Meidiland Rose	#2	1.2m O
_	Rhus aromatica 'Gro-low'	Gro Low Sumac	#2	1.5m O
	Symphoricarpus alba	Snowberry	#2	2.0m O
	Syringa vulgaris 'Belle de Nancy'	Belle de Nancy Lilac	#2	1.5m O
	Calamagrostis ' Karl Foerster'	Karl Foerster Reed grass	#2	1.0m O
	Festuca ovina Elijah Blue	Elijah Blue Fescue	#2	0.6m O
	Helictotrichon sempervirens	Blue Oat Grass	#2	1.0m O
	Mscanthus sinensis purpurascens	Orange Flame grass	#2	1.2m O
	Pennisetum alopercuroides	Fountain Grass	#2	1.0m O
	Pennisetum orientale' Tall Tails'	Oriental fountain grass	#2	1.0m O
	Artemesia ludoviciana 'Valerie Finnis'	White Sage	#2	1.2m O
THE	Aster woods purple	Woods Purple Aster	#2	1.2110
	Hermocallis ' Gentle Sheperd' (white)	Gentle Sheperd Daylily	#2	0.6m O
	Hermocallis ' Stella d'Oro' (yellow)	Stella D'Oro Daylily	#2	0.6m O
	Lavendula ' Munstead' (purple)	Munstead lavender	#2	
	Perovskia atriplicifolia			1.0m O
		Russian sage	#2	1.2m O
	Rudbeckia hirta 'Goldsturm' (yellow)	Goldsturm Gloriosa Daisy	#2	0.6m O
	Leucanthemum x superbum 'Snow Lady' (white)	Snow Lady Shasta Daisy	#2	0.6m O
	Arctostaphylos uva ursi 'Vancouver Jade'	Vancouver Jade Kinnikinick	#2	0.6m O

Dryland Grass Mix Seed Blend

- (% by weight)

 Crested Wheat Grass Crested Wheat Grass
 Perennial Rye
 Slender Wheat Grass
 10

- Tall Wheat Grass 10
 Hard Fescue 10
 Creeping Red Fescue 10
 Annual Rye 10
 Fall Rye 15

Application Rate - 150 kg/ha Seed Mix to be certifled #1 Grade

PHASE