

The Central Okanagan Journey Home Strategy





Our Team



Stephanie Gauthier Executive Director



Mitch DeCock
Data Specialist



Dr Saran MallinsonSystem Planner



Areas of **Investment**

Investment Focuses

| Revenue | Sources |
|---------|---------|
|---------|---------|

City of Kelowna

Reaching Home

Grants -SPARC BC

Donations

- 1. System Planning and Support
- 2. Data Integration and Analysis
- 3. Lived Experience Circle on Homelessness
- 4. Sector Training
- 5. Fundraising & Communications
- 6. Special Projects
 - Addressing Stigma
 - LECoH Outreach
 - Data Modelling
 - Discharge Planning
 - Homelessness Help Line

Charitable Status Update

- Reapplication underway in Spring 2022
- Addition of new programs will help position COJHS for consideration
- Expect to hear the outcome by the end of the year

Agenda

- 1 | Lived Experience
- 2 | Truth and Reconciliation
- 3 | Housing & Supports
- 4 | Innovation
- 5 | Inclusion & Prevention

- 6 | Coordination & Partnerships
- 7 | Key Actions & Priorities
- 8 | Data Modelling | Project
- 9 | Next Steps



Lived Experience

Lived Experience

Event Timeline (May, 2018 – Jun, 2022)



Lived Experience & Peer Support

Progress and Achievements



#1: Health Canada Partnership - Peer Navigation Program

Embedding Peer Navigators across agencies.



#4: Lived Experience - Local Leadership

LECoH were instrumental in developing the PEOPLE program and provide guidance on many community decision-making tables.



#2: PEOPLE's Connect

Providing peer support and referrals.



#5: National Leadership

LECoH presented twice at the Canadian Alliance to End Homelessness National Conference. Built For Zero Canada has recognized Kelowna as a 'Bright Spot' for Lived Experience voices.



#3: Peer Employment Circle

Connecting agencies delivering peer-based programs.



#6: PEOPLE

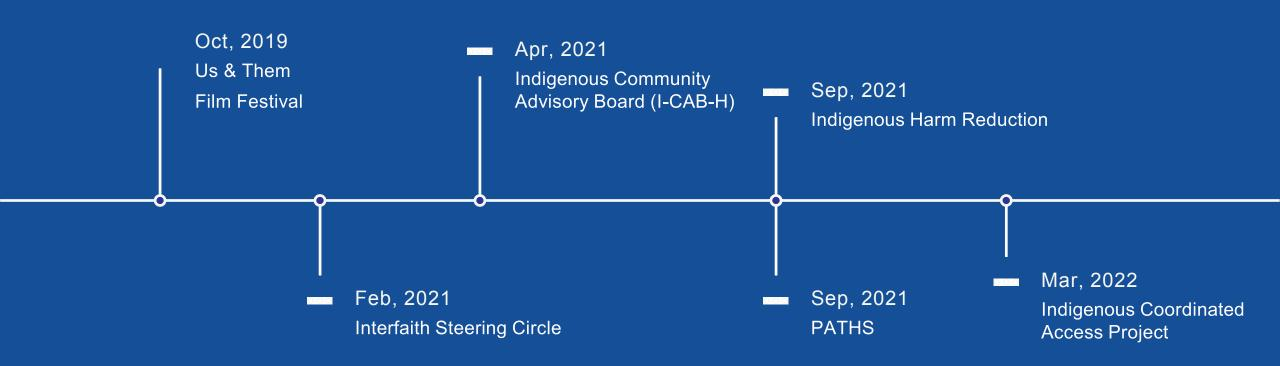
Founding of the non-profit PEOPLE, focused on the training and employment of people with lived experience of homelessness and/or substance use.



Truth and Reconciliation

Truth and Reconciliation

Event Timeline (Oct, 2019 - Mar, 2022)



Truth and Reconciliation - Indigenous Self Governance and Representation Progress and Achievements





#1: Indigenous Community Board on Homelessness (ICAB-H)

Established to oversee the Federal Reaching Home investments.



#4: Youth Recovery Advisory Group

An advisory group in partnership with West Bank First Nation, to minimize barriers and improve cultural relevance of youth recovery programs.



#2: National Indigenous Assessment Tool

A LECoH member is participating in a national Working Group to develop PATHS, an indigenous assessment tool.



#5: Indigenous Peers Harm Reduction Project

A funding application has been submitted to create a pilot program.




#3: Indigenous Coordinated Access Framework

Including Indigenous Voices for Indigenous Choices.



#6: RCMP support

In partnership with the Ki-Low-Na Friendship Society, the RCMP supports Truth and Reconciliation in practice.



Housing & Supports

Housing and Supports

Event Timeline (Nov, 2017 - Dec, 2021)



Housing and Supports Capacity Building

Progress and Achievements



#1: Permanent Supportive Housing

Community surpassed 300 units for people experiencing chronic or episodic homelessness with higher needs.



#2: Assertive Community Treatment

Additional ACT Team added in 2020.



#3: Youth Housing

35 units of youth housing developed, across 2 sites.



#4: Complex Needs Advocacy Paper

Articulated models and spectrum of supportive housing required.



#5: Veteran Connection

COJHS works with veteran serving agencies to explore their needs and resources



#6: Youth Treatment

10 new youth treatment beds opened.



#7: Safer Shelters

Overdose Prevention Services are now available at most shelters.




#8: Diversion Capacity Building

Train the Trainer project builds expertise to develop a Community of Practice.



#9: Scattered Sites

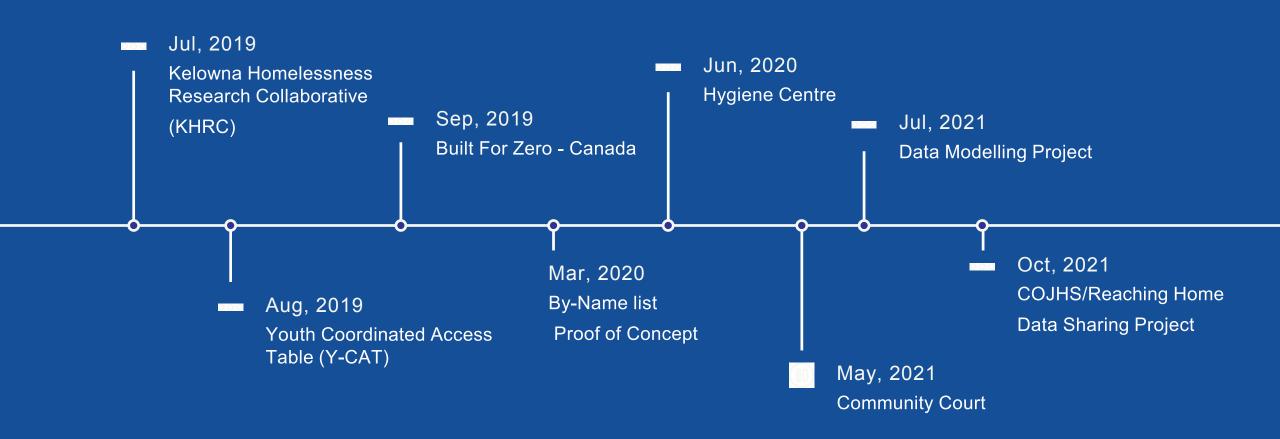
Increased units.



Innovation

Innovation

Event Timeline (Jul, 2019 - Oct, 2021)



Innovation in Data, Funding and Decriminalization

Progress and Achievements



#1: Built For Zero Community

COJHS is working to create a comprehensive, real-time list of people experiencing homelessness in Kelowna.



#4: Shelter Coordination System

The City of Kelowna is working to develop a tool/email system to assist outreach workers in referring clients to available shelters.



#2: Data Sharing Project

COJHS is working to create a By-Name list of people experiencing homelessness in Kelowna and to transition Kelowna to using one Community-Wide Homelessness Management Information System.



#3: Data Modelling Project

The City of Kelowna has partnered with Urban Matters to better understand housing demand.



#5: COVID-19 Investments

Investment of \$2,640,332 in COVID response Federal Reaching Home funding to address homelessness.



#6: Community Court model

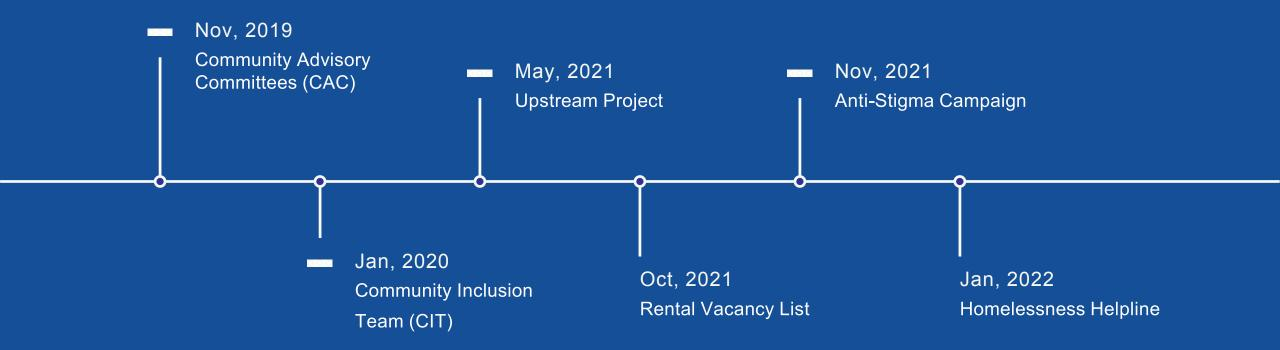
The Community Court model was approved, then stalled due to COVID-19. We are awaiting implementation details.



Inclusion and Prevention

Inclusion and Prevention

Event Timeline (Nov, 2019 - Jan, 2022)



Inclusion and Prevention - Public Awareness Raising

Progress and Achievements



#1: The Community Inclusion Team (CIT)

CIT's inter-agency approach, with a LECoH representative, enhances the conditions for community acceptance of supportive housing.



#2: The Us & Them Film Festival

Held across 26 sites, included several interactive awareness-raising sessions, and attracted 800+ attendees.



#3: Innovative Engagement Project

CIT working on a pilot project to develop anti-stigma messaging.



#4: Anti-stigma campaign

Featuring a framework co-developed with LECoH.



#5: Community Advisory Committees (CAC)

Established to develop successful neighbourhood relationships within areas with supportive housing development.



#6: Homelessness Podcast

Ongoing podcast about homelessness in Kelowna.

Inclusion and Prevention – Service Development & Healthy Connections Progress and Achievements



#1: Upstream Project

Upstream Project is working with two SD23 schools to identify people at risk of experiencing homelessness and assist them in accessing appropriate supports.



#4: Metro Hygiene Center

Provides drop-in services and supports.



#2: Personal Belongings Storage

Established across several sites.



#5: Community Emergency Shelter Plan

Created in partnership with the City, in consultation with stakeholders. Developed with the ethos of inclusive zoning. Identifies key considerations for location criteria.



#3: Rental Vacancy List

Widely distributed weekly updated Rental Vacancy List, developed in response to a need identified by Interior Health.



#6: Healthy Housing Strategy

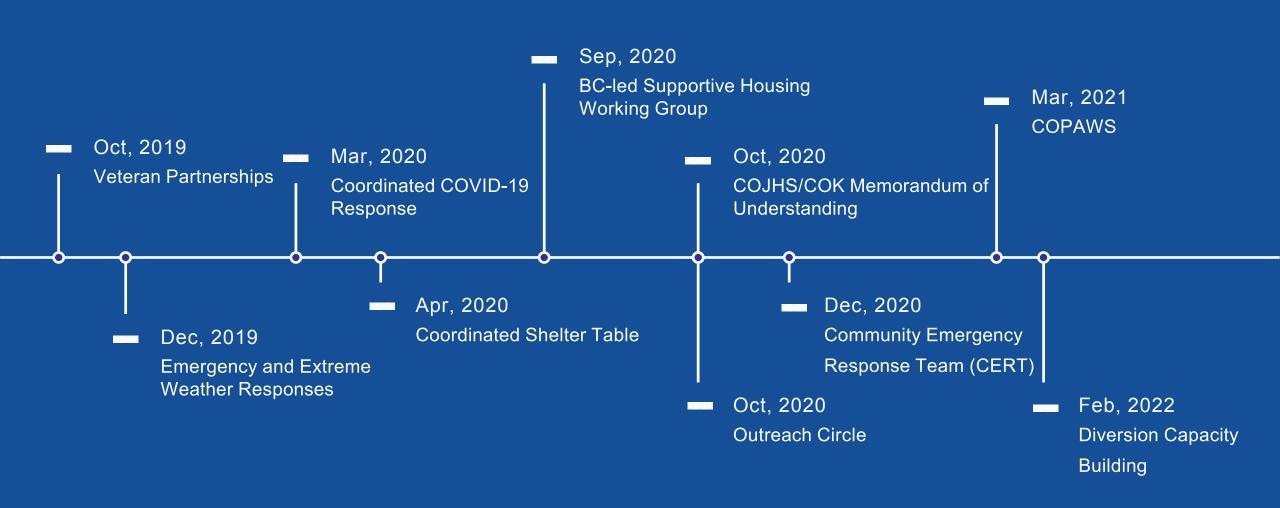
Launched by the City of Kelowna.



Coordination and Partnerships

Coordination and Partnerships

Event Timeline (Oct, 2019 - Feb, 2022)



Backbone Coordination and Partnerships

Progress and Achievements



#1: Youth Coordinated Access Table (Y-CAT)

Created to prioritize youth into supportive housing, using a Youth Assessment and Prioritization tool (YAP).



#2: Supportive Housing Working Group

COJHS helped create the Supportive Housing Working Group to develop key policies and practices regarding access to supportive housing.



#3: Cross Table Alignment

The Youth and Adult Coordinated Access tables are aligning their processes to enable smoother transition of clients between systems.



#4: Coordinated Access to Shelter Table

Enhancing collaboration between shelter providers.



#5: Outreach Circle

Maximizes outreach staffing resources across the community.



#6: Built For Zero Canada (BFZ-C)

Kelowna is one of two BC communities to be part of BFZ Canada and its network of Canada-wide leading communities, implementing proven best practices across the continuum of care.



#7: BC-15 Planners Meeting

COJHS regularly meets with 15 communities across BC, which have formed a planner's group, to collaborate and advocate for system change as a collective.



Key Actions & Priorities

Top 10 Priority Actions

Data-Driven Investments and Community-Wide Operations Management Housing-Focused Shelter Transformation

- Sustainable, Affordable & Diverse Housing Options
- Peer Navigators across all Service Models

- 3 Continuum of Integrated Supports
- Indigenous Safe Spaces and Services

System Navigation Hub

9 Regulatory Frameworks

Youth Homelessness

Sector Capacity Building

Data-Driven Investments and Community-Wide Operations Management

Phase 1: By-Name list

- Implement a data collection and sharing process across all agencies
- Create a comprehensive, by-name, real-time list of people experiencing homelessness
- Share aggregate inflow, active and outflow data to inform planning and investment
- Develop a regularly updated public-facing dashboard to inform and engage the public
- Offer performance management tracking capabilities

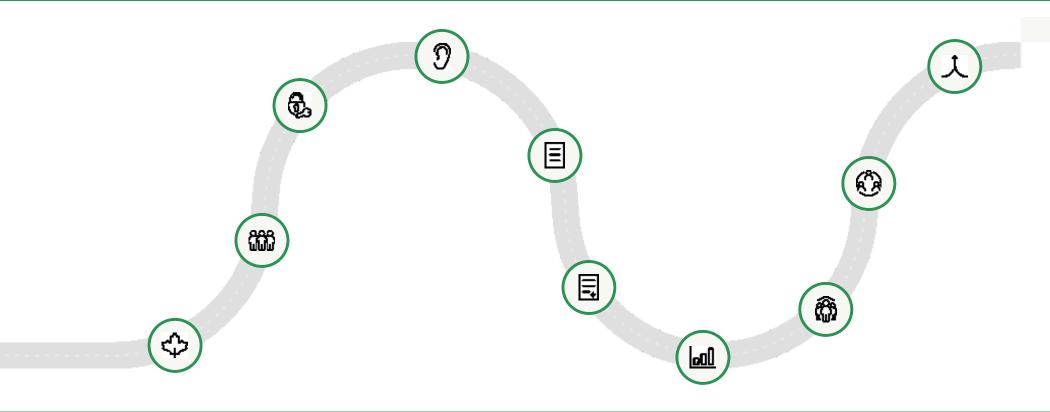
Phase 2: Community-Wide Homelessness Management Information System

- Introduce a Homelessness Management Information System (HMIS) with full functionality to the community
- Partner with agencies to establish a community-wide HMIS
- Enhance system capacity by identifying best practices and promoting logical inter-agency procedures
- Adopt new national modules such as diversion, outreach and prevention
- Develop custom modules to fit the Kelowna context

Roadmap

Shifting Kelowna to One Information System.

Merge HIFIS





PROJECTING DEMAND FOR SUPPORTIVE HOUSING IN KELOWNA

Journey Home Strategy

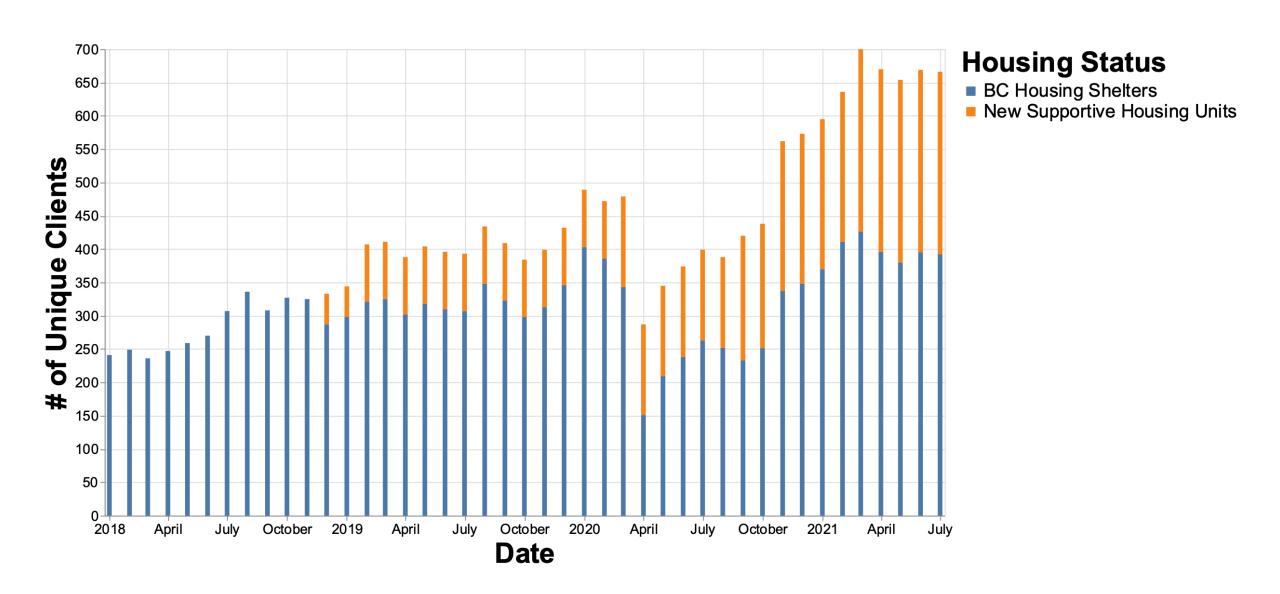
Draft Report

Prepared for Journey Home Society City of Kelowna

> Prepared by Urban Matters CCC

Data Modelling Project

Kelowna Visible Homelessness Growth Rate



Kelowna Affordability Challenges

How might Kelowna's affordability impact homelessness?

Hidden Homelessness

Visibly Experiencing Homelessness

People in vulnerable situations who could need services in the future

Predicting Supportive Housing Need

| | # of People Visibly Experiencing X Homelessness | Type of Homelessness | Level of X Acuity | Supportive Housing X Demand – | Supportive Housing Turnover | # of New Supportive Housing Units Required |
|-----------------|--|-----------------------------------|---|---|--|--|
| Calculations | 2021: 366 2022: 472 2023: 578 2024: 684 2025: 790 2026: 897 | Chronic 72% Episodic 11% | Chronic: 80% High Acuity 15% Medium Acuity Episodic: 50% High Acuity 30% Medium Acuity | Chronic & High Acuity, Episodic & High Acuity: 90% Require Supportive Housing Chronic & Medium Acuity, Episodic & Medium Acuity: 10% require Supportive Housing | # of Existing Supportive Housing Units: 535 1% Annual Unit Turnover | 2021: 208 2022: 269 2023: 331 2024: 393 2025: 455 2026: 516 |
| Data Sources | BC Housing HIFIS Data | Point-in- Time Count | Journey Home Technical Report | Journey Home Technical Report | BC Housing Data | Model Output |

Key Takeaways



#1: Supportive Housing

No new SH units are planned and we require a minimum of 507 new units by 2026.



#2: Data-Driven Investments and Community-Wide Operations Management

Journey Home has become the backbone organization of the homelessness sector— working to increase capacity to serve clients by bringing about a unified approach to ending homelessness.





#3: Our Partnership

Thanks to your ongoing support, Kelowna is uniquely positioned to address and end homelessness.



Next Steps

Thank you!