

10-Year Capital Plan Update — Part 2 (2021 — 2030)

November 15th, 2021

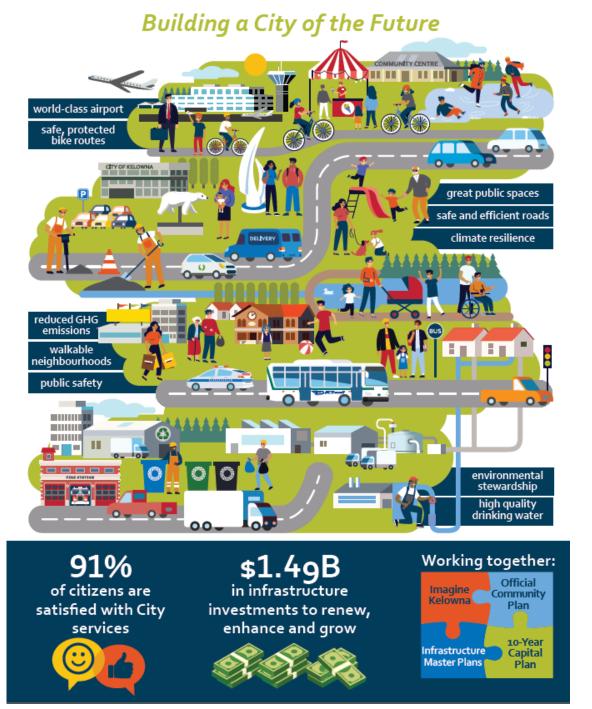


Meeting Agenda

- ▶ What are we investing in?
- ► What are we not investing in?
- ► Council Q&A



- ► What are we investing in?
 - ▶ 370 P1 projects,
 - ▶ 12 capital cost centres,
 - ▶ \$1.49 billion.



| Cost Centre | Previous Plan (\$ million) | This Plan (\$ million) | Difference (\$ million) | Change |
|-----------------------------|-------------------------------|---------------------------|----------------------------|----------|
| Real Estate and Parking | \$41 | \$44 | \$3 | ↑ |
| Buildings | \$205 | \$240 | \$35 | ↑ |
| Parks | \$220 | \$226 | \$6 | ↑ |
| Transportation | \$338 | \$347 | \$9 | ↑ |
| Solid Waste | \$50 | \$63 | \$13 | ↑ |
| Storm Drainage | \$35 | \$47 | \$12 | ↑ |
| Information Services | \$10 | \$11 | \$1 | ↑ |
| Vehicle or Mobile Equipment | \$43 | \$50 | \$7 | ↑ |
| Fire | \$13 | \$13 | \$0 | - |
| Water | \$103 | \$108 | \$5 | ↑ |
| Wastewater | \$124 | \$124 | \$0 | - |
| Airport | \$208 | \$216 | \$8 | ↑ |
| Total | \$1, 390 | \$1,488 | \$98 | ↑ |

\$98 MILLION
FUNDED CAPITAL INVESTMENT TO
SUPPORT NEW & EXPANDED SERVICES
& MAINTAIN EXISTING INFRASTRUCTURE

Recreation, cultural and public facilities

- ▶ PRC Replacement,
- ► CNC Expansion,
- ► Kelowna Family Y renewal,
- ▶ North Glenmore Fire Hall,
- ► City Hall renovations,
- ► Heritage asset management.



Vibrant parks, playgrounds and beaches

- Parkland acquisition,
- City, Kerry, Sutherland Bay and Pandosy Parks,
- ▶ Glenmore, Parkinson, Rutland, Mission Rec. Parks,
- ▶ DeHart and Casorso Parks
- Knox Mountain,
- ► Linear parks and natural areas,
- ► Neighbourhood Parks.



Safer, healthier ways to move around the City

- Active transportation expansion,
- ▶ Sidewalk expansion,
- Major road improvements and renewal,
- Transit upgrades,
- New and emerging technology,
- ➤ Traffic signals, streetlights and communication.



Protection of the environment

- ► Extend service life of landfill by 75 years,
- ▶ Mill Creek Flood protection,
- ► Environmentally responsible wastewater collection and treatment,
- ► Safe, clean and reliable drinking water,
- ▶ Water conservation,
- ▶ Reduce GHGs.



Link Kelowna to the world

- ► Airport improvements:
 - Airside,
 - ► Groundside,
 - ▶ Terminal.



Technology and innovation to be future-ready

- Asset management,
- ► Major system upgrades,
- ► Communication Network upgrades.



Challenges

- ► COVID-19 pandemic impacts,
- ► Aging infrastructure,
- Growing community,
- ▶ Demand for more and improved services,
- ► Construction and land costs.

14%
CONSTRUCTION
COSTS


40% 1
LAND COSTS

THE CITY
OWNS &
MAINTAINS
INFRASTRUCTURE
VALUED AT

\$3.9 BILLION

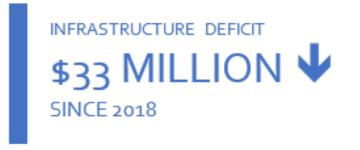
- ▶ What are we *not* investing in?
 - ▶ 160 P2 projects
 - ► Valued at \$625 million
 - ► City Share \$430 million

Infrastructure Deficit

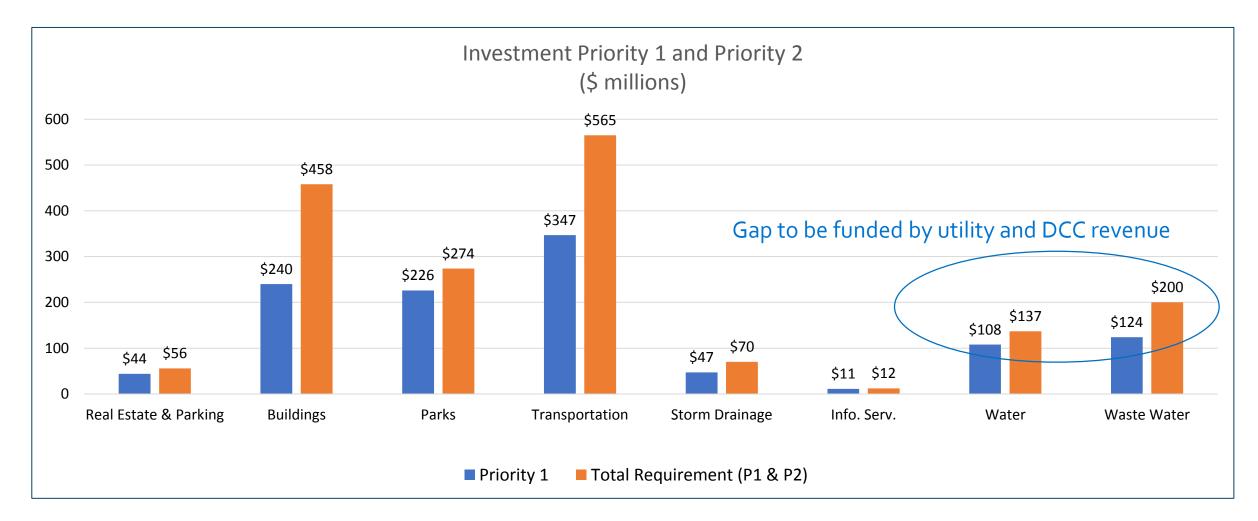


► Infrastructure Deficit (\$ million)

| 2018 | 2019 | 2020 | 2021 |
|-------|-------|-------|-------|
| \$463 | \$396 | \$388 | \$430 |



Funding Gap



City of Kelowna

26 Projects - 75% of Infrastructure Deficit

| Cost Centre | Title | City Funding | Total Cost |
|-----------------------|---|--------------|-------------|
| Real Estate & Parking | New Parkades - Design and Construction | 7,700,000 | 7,700,000 |
| Buildings | Critical Service Facility Air Quality Improvements (HVAC) | 4,000,000 | 4,000,000 |
| | Elks Stadium - Renovations | 4,730,000 | 4,730,000 |
| | Rotary Art Centre - Expansion | 4,770,000 | 4,770,000 |
| | Kelowna Museum - Replacement Construction | 5,020,000 | 5,020,000 |
| | KLO Fire Hall (Stn #6) - Construction | 6,300,000 | 6,300,000 |
| | H2O - Renewal | 8,650,000 | 8,650,000 |
| | Glenmore Recreation Activity Centre - Development | 9,510,000 | 9,510,000 |
| | City Yards - Replacement Construction | 59,430,000 | 59,430,000 |
| | Kelowna Community Theatre - Replacement Construction | 75,260,000 | 75,260,000 |
| | Subtotal | 185,370,000 | 185,370,000 |
| Parks | Pacific Court - Development | 4,850,000 | 4,850,000 |
| | Boat Launch - Land Acquisition and Facility Renewal | 9,070,000 | 9,070,000 |
| | Irrigation Renewal | 11,673,416 | 11,673,416 |
| | Subtotal | 25,593,416 | 25,593,416 |
| Transportation | Clifton Road Upgrades | 4,000,000 | 4,000,000 |
| | Lakeshore/Pandosy Transit Priority | 1,366,666 | 4,100,000 |
| | Gravel shoulder paving, streetscaping in urban centers | 4,500,000 | 4,500,000 |
| | Sidewalk Network Expansion | 4,583,129 | 4,583,129 |
| | Hollywood 8 | 468,213 | 5,156,532 |
| | Traffic Signals and Roundabouts | 6,900,000 | 6,900,000 |
| | Abbott 1 AT | 5,619,575 | 7,232,400 |
| | Orchard Park Exchange | 1,208,000 | 7,250,000 |
| | Master Planned Primary AT Routes | 14,000,000 | 14,000,000 |
| | Lakeshore 3 | 4,097,916 | 21,889,412 |
| | Transportation Renewal | 44,816,440 | 44,816,440 |
| | Clement 2- Hwy 33 Ext. (Clem & Hwy 33-1): Spall-Enterp. | 19,525,120 | 58,934,038 |
| | Subtotal | 111,085,059 | 183,361,951 |
| Drainage | Mill Creek Flood Protection | 6,050,758 | 10,084,596 |

Listening Session – 'What we heard from Council?'

- 'Keep doing this front'
 - Strong focus and approach to fiscal management,
 - Clear links between budget and capital plan,
 - Capital plan feels robust,
 - Flying at about the right altitude,
 - ✓ Appreciative of how staff have brought Council along to better understand the capital plan and Infrastructure deficit to help make informed decisions.

Listening Session – 'What we heard from Council?'

- ➤ 'Areas of Opportunity'
 - ✓ No surprises and more time needed to understand capital plan,
 - ✓ Communication telling the infrastructure servicing stories,
 - Council's role in how projects move into or out of capital plan and how P1 or P2 are determined,
 - Education on the classes of capital cost estimates and how Infrastructure Deficit is calculated,
 - Better define level of service.

Understanding Community Service Expectations

Planning Continuum

Delivering Infrastructure that supports Service Delivery

2040 OCP

2040 Infrastructure Plan


















Imagine Kelowna 2030 OCP Council Priorities

2030 Inf. Plan 10-Yr Capital Plan (Annually updated)

Annual Capital Program

City of Kelowna



Questions?

For more information, visit kelowna.ca.