

10-Year Capital Plan 2019 - 2028

June 10th , 2019



Council Workshop Schedule

Infrastructure Planning Process – March 11th

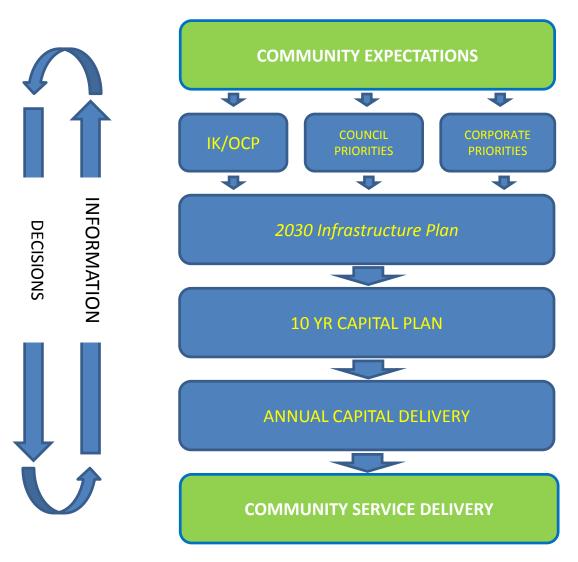
- Infrastructure Funding Options April 1st
- ▶ 10-Year Capital Plan Update June 10th



Presentation Outline

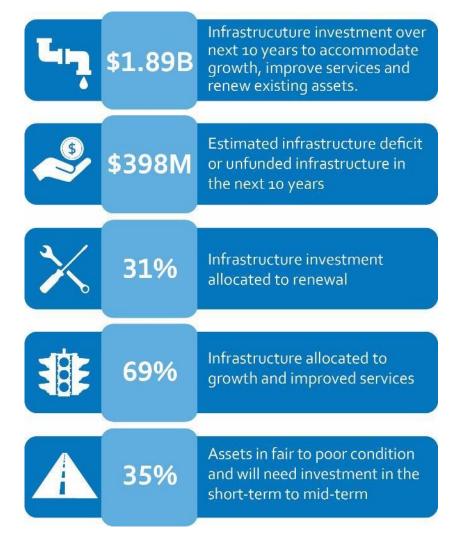
- Infrastructure Planning Process
- Infrastructure Projects & Financing
- Changes from previous 10-Year Plan
- Infrastructure Deficit
- Infrastructure Levy

Infrastructure Planning Model

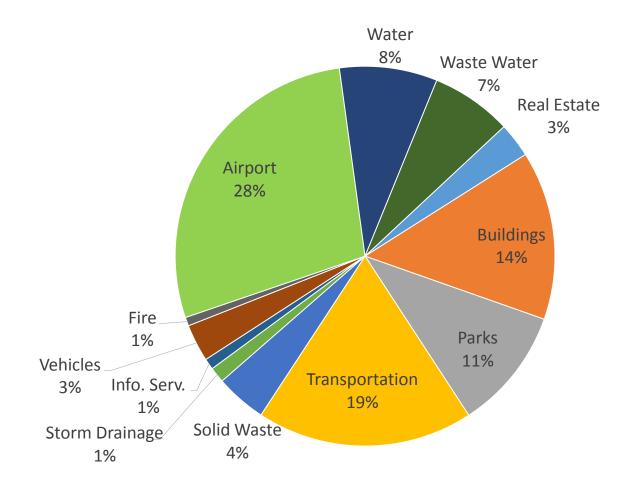


Infrastructure Challenge

- Aging Infrastructure,
- Demand for more services,
- Growing community,
- Less funding for Infrastructure.



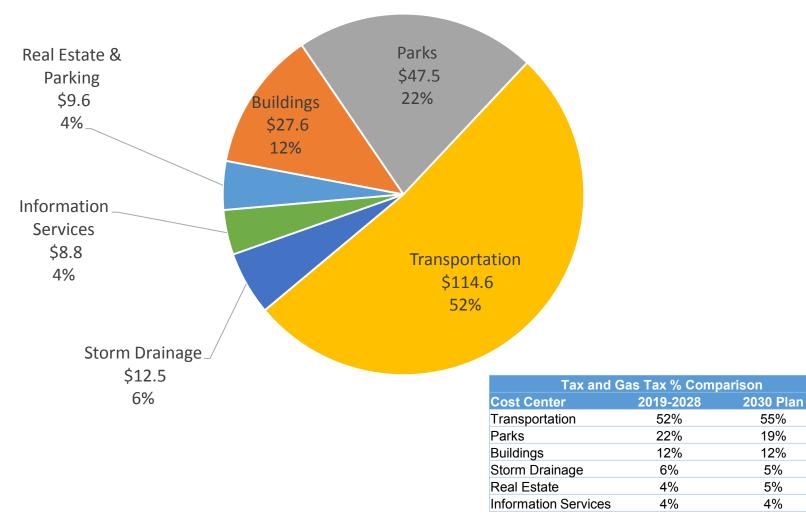
Infrastructure Investment by Service Area (\$millions)

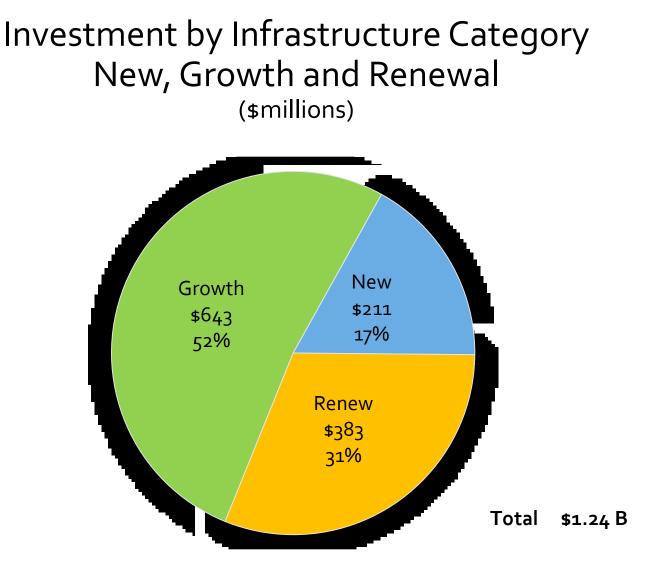


General and Utility Funds Total \$1.4 B

Maintaining Direction

2019-2028 Taxation and Gas Tax Funding (millions)

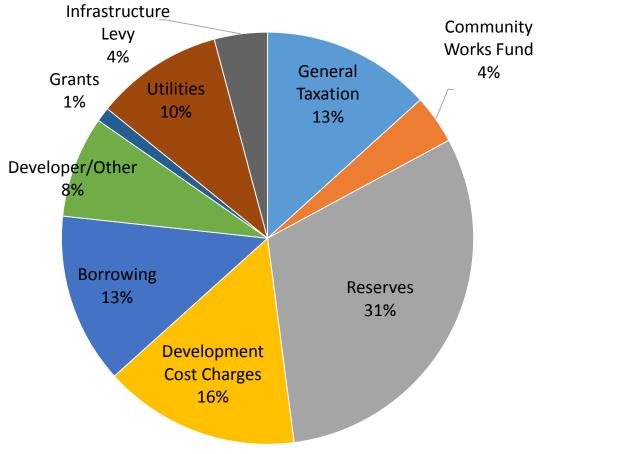




• Growth Capital - infrastructure required to accommodate growth,

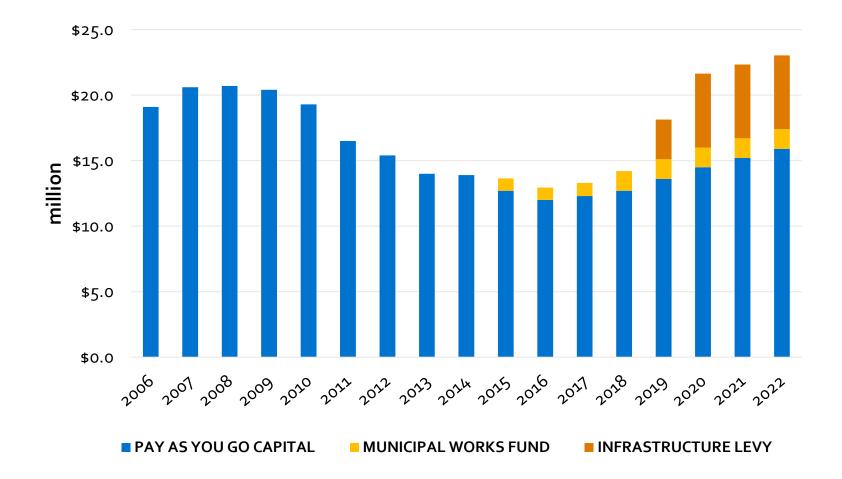
- •Renewal Capital infrastructure that replaces or renews existing assets,
- •New Capital infrastructure required to support enhanced service levels,

Funding Sources (\$million)



Available funding by source \$1.3 billion

Pay As You Go Capital



Infrastructure Levy

Projected revenue from infrastructure levy (*smillions*)

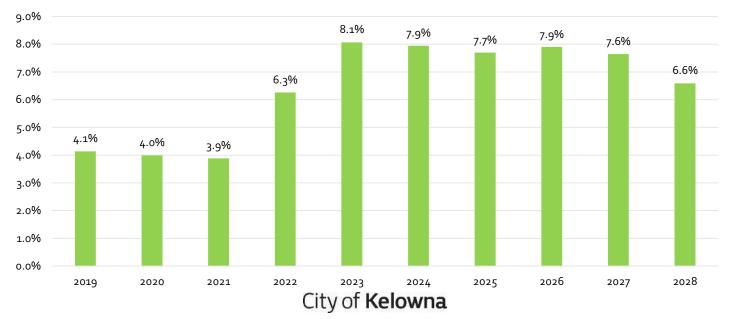
Year	2019	2020	2021	2022	2023	2024	2025	2026	2027	2028	Total
Total											



Borrowing

Cost Center	Project	Borrowing Amount (\$ millions)	Year(s)
Buildings	Parkinson Recreation Centre	\$94	2021 - 2024
Buildings	Capital News Centre Expansion	\$20	2021 - 2022
Buildings	Mission Activity Centre	\$5	2025
Buildings	City Hall Envelope Renewal	\$5	2024 - 2025
Buildings	North Glenmore Fire Hall (Stn #5)	\$3	2025
Total		\$127	

Debt Servicing % of Taxation Demand



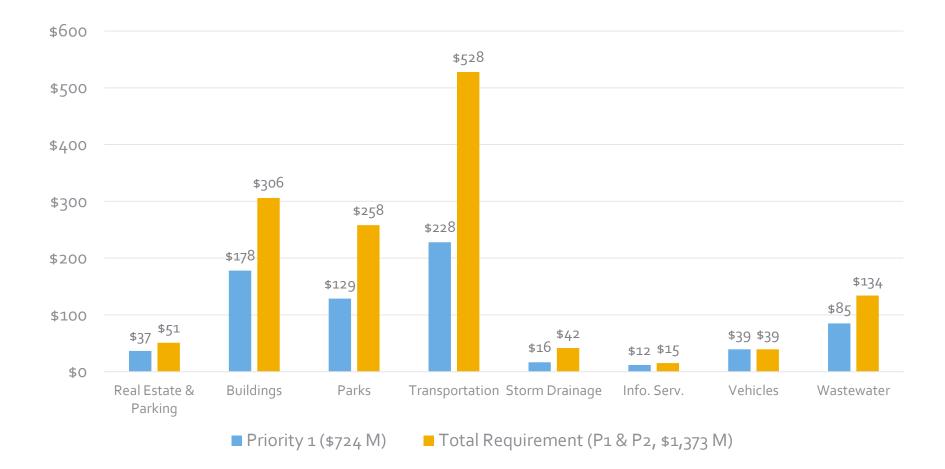
Changes from previous 10-Year Capital Plan (P1)

- Total Infrastructure Investment (\$184 million increase)
- Buildings (\$30 million increase)
 - Parkinson Recreation Centre Site work & field relocation \$16 million (new project)
 - Parkinson Recreation Centre Building Replacement \$20 million (cost increase)
- Transportation (\$30 million increase)
 - Central Green Pedestrian Overpass advanced from 2030 to 2021 \$5.5 million
 - The 2019-2028 planning horizon now includes several significant DCC road projects in 2028 valued at \$32 million.
- Water (\$35 million increase)
 - ▶ Water Network Renewal and Upgrades \$30 million (new projects and cost increases)
- Airport (\$88 million increase)
 - Airport Hotel and Parking Development- \$32 million (new project)
 - Airport Mill Creek Realignment \$13.5 million (new project)
 - Mill Creek Realignment \$13.5 million (new project)
 - Airport Terminal Expansion South \$33.6 million (cost increase)

Changes from previous 10-Year Capital Plan (P2)

- Total Infrastructure Investment (\$171 million increase)
- Buildings (\$27 million increase)
 - Parkinson Recreation Centre Parking structure \$8.5 million (new project)
 - Kelowna Community Theatre Replacement \$6.7 million (cost increase)
- Parks (\$35 million increase)
 - Park Development \$25 million (new projects)
 - Park Development \$10 million (cost increase)
- Transportation (\$42 million increase)
 - Transit projects (Midtown, Mission Rec, YLW Ext.) \$8.7 million (new projects)
 - Transit Facility \$6.5 million (cost increase)
 - The planning horizon now includes the final phase of Clement 2 Hwy. 33 Ext. (DCC) road project valued at \$26 million.
- Drainage (\$24 million)
 - Mill Creek Flood Protection and Upstream Storage \$19 million (new project)
- Wastewater (\$49 million)
 - Wastewater Treatment Digester \$49 million (new project)

Priority 1 and Priority 2 Investment (\$millions)



P2 Project Funding

		Funding		
INFRASTRUCTURE CATEGORY		City		
	Cost	(Unfunded)	Other*	
Renewal	\$167	\$156	\$11	
Growth	\$286	\$154	\$133	
Service Level Improvements	\$196	\$142	\$54	
Less: Infrastructure Levy	(\$54)	(\$54)	\$0	
TOTAL	\$596	\$398	\$198	

*Other includes DCC's, Grants, Utilities and Partnerships.

Infrastructure Levy

2019 (total \$3.0 million)

- Transportation Renewal \$2 million
- Mill Creek Drainage Improvements \$1 million

2020 (total \$5.6 million)

- Parks Development \$3 million
- Transportation Renewal \$1.6 million
- Mill Creek Drainage Improvements \$1 million





Questions?

For more information, visit **kelowna.ca**.